SABANCI UNIVERSITY Orhanlı-Tuzla, 34956 Istanbul, Turkey Phone: +90 (216) 483-9500

Fax: +90 (216) 483-9550 http://www.sabanciuniv.edu



## A Hybrid Shifting Bottleneck-Tabu Search Heuristic for the Job Shop Total Weighted Tardiness Problem

## Kerem Bülbül

Sabancı University, Manufacturing Systems and Industrial Engineering, Orhanlı-Tuzla, 34956 Istanbul, Turkey bulbul@sabanciuniv.edu

ABSTRACT: In this paper, we study the job shop scheduling problem with the objective of minimizing the total weighted tardiness. We propose a hybrid shifting bottleneck - tabu search (SB-TS) algorithm by replacing the reoptimization step in the shifting bottleneck (SB) algorithm by a tabu search (TS). In terms of the shifting bottleneck heuristic, the proposed tabu search optimizes the total weighted tardiness for partial schedules in which some machines are currently assumed to have infinite capacity. In the context of tabu search, the shifting bottleneck heuristic features a long-term memory which helps to diversify the local search. We exploit this synergy to develop a state-of-the-art algorithm for the job shop total weighted tardiness problem (JS-TWT). The computational effectiveness of the algorithm is demonstrated on standard benchmark instances from the literature.

Keywords: job shop; weighted tardiness; shifting bottleneck; tabu search; preemption; transportation problem.

1. Introduction The classical job shop scheduling problem with the objective of minimizing the makespan is one of the archetypal problems in combinatorial optimization. From a practical perspective, job shops are prevalent in shops and factories which produce a large number of custom orders in a process layout. In this setting, each order visits the resources on its prespecified route at most once. The fundamental operational problem a dispatcher faces here is to decide on a processing sequence for each of the resources given the routes and processing requirements of the orders. In the classical case described as  $Jm//C_{max}$  in the common three field notation of Graham et al. (1979), the objective is to minimize the completion time of the order that is finished latest, referred to as the makespan. This objective tends to maximize throughput by minimizing idle time in the schedule. There is a vast amount of work on minimizing the makespan in a job shop, and virtually all types of algorithms developed for combinatorial optimization problems have been tried on this problem. See Jain and Meeran (1999) for a somewhat outdated but extensive review on  $Jm//C_{max}$ . On the other hand, the literature on due date related objectives in a job shop is at best scarce. Such objectives are typically associated with customer satisfaction and service level in a make-to-order environment and either penalize or prohibit job completions later than a quoted due date or deadline. In this work, we study the job shop scheduling problem with the objective of minimizing the total weighed tardiness, described in detail in the following.

We consider a job shop with m machines and n jobs. The route of a job j through the job shop is described by an ordered set  $M_j = \{o_{ij} | i \in \{1, \dots, m\}\}$ , where operation  $o_{ij}$  is performed on machine i for a duration of  $p_{ij}$  time units, referred to as the processing time of  $o_{ij}$ . The kth operation in  $M_j$  is represented by  $o_{[k]j}$ . The start and completion times of operation  $o_{ij}$  are denoted by  $S_{ij}$  and  $C_{ij}$ , respectively, where these are related by  $C_{ij} = S_{ij} + p_{ij}$ . The ordered set  $M_j$  specifies the operation precedence constraints of job j, and if  $o_{kj}$  appears later than  $o_{ij}$  in  $M_j$ , then  $C_{kj} \geq C_{ij} + p_{kj}$  must hold in a feasible schedule. Moreover, no operation of job j may be performed earlier than its ready time  $r_j \geq 0$ , and we have  $S_{ij} \geq r_j$ ,  $\forall o_{ij} \in M_j$ . The completion time  $C_j$  of job j refers to the completion time of the final operation of job j, i.e.,  $C_j = \max_{o_{ij} \in M_j} C_{ij}$ . A due date  $d_j$  is associated with each job j, and we incur a penalty per unit time of  $w_j$  if job j completes processing after  $d_j$ . Thus, the objective is to minimize the total weighted tardiness  $\sum_j w_j T_j$  over all jobs, where the tardiness of job j is calculated as  $T_j = \max(0, C_j - d_j)$ . Also note that all ready times, processing times and due dates are assumed to be integer in this paper. All machines are available continuously from time zero onward, and a machine can execute at most one operation at a time. The set of all operations to be performed on machine i are represented by  $J_i$ . An

operation must be carried out to completion once started, i.e., preemption is not allowed. JS-TWT is strongly  $\mathcal{NP}$ -hard because the strongly  $\mathcal{NP}$ -hard single-machine scheduling problem  $1/r_j/\sum w_j T_j$  (see Lenstra et al. (1977)) may be reduced to JS-TWT by setting m=1.

The literature on our problem JS-TWT is limited. To the best of our knowledge, there is a single paper by Singer and Pinedo (1998) which designs an optimal algorithm for this problem. The optimal objective values for the standard benchmark test suite in Section 3 are from this paper. In an early study, Vepsalainen (1987) compare a number of dispatch rules and conclude that their proposed dispatch rule Apparent Tardiness Cost (ATC) beats alternate rules. Pinedo and Singer (1999) present an SB heuristic for JS-TWT. However, the subproblem definition and the related optimization techniques, the re-optimization step, and the other control structures in their SB heuristic are different than those proposed in this paper. We will point out the specific differences in the relevant sections. Building on this work, Singer (2001) develops an algorithm geared toward larger instances of JS-TWT with up to 10 machines and 100 jobs, where a time-based decomposition technique is applied and the subproblem for each time window is solved by the shifting bottleneck heuristic of Pinedo and Singer (1999). The next three papers by Kreipl (2000), De Bontridder (2005), and Essafi et al. (2008) all incorporate metaheuristics in their effort to solve JS-TWT effectively. In the large step random walk of Kreipl (2000), a neighboring solution is defined according to the neighborhood generator of Suh (1988) which we also adopt for our use after some modifications as discussed in Section 2.3. The defining property of this neighborhood is that several adjacent pairwise interchanges on different machines are carried out in one move. The total weighted tardiness problem in a job shop with generalized precedence relationships among operations is solved through a tabu search algorithm by De Bontridder (2005). Similar to Kreipl (2000), the neighborhood of a given solution in this work consists of adjacent pairwise interchanges of operations. These adjacent pairwise interchanges are identified based on the solution of a maximum flow problem that calculates the optimal operation start and completion times given the operation execution sequences of the machines. In a recent paper, Essafi et al. (2008) apply an iterated local search algorithm to improve the quality of the chromosomes in their genetic algorithm. Swapping the execution order of two adjacent operations on a critical path for any job leads to a new solution in the neighborhood. Combined with a design of experiments approach for tuning the parameter values in their algorithms, these authors develop a powerful method for solving JS-TWT effectively. The algorithms by Pinedo and Singer (1999), Kreipl (2000), De Bontridder (2005), and Essafi et al. (2008) form the state-of-the-art for JS-TWT, and we benchmark our proposed algorithms against these in our computational study in Section 3.

Before proceeding with the details of our solution approach, we briefly summarize our contributions in this paper. We propose a hybrid algorithm that substitutes the classical re-optimization step in the SB framework by tabu search. One of our main insights is that embedding a local search algorithm into the SB heuristic provides a powerful tool for diversifying any local search algorithm. In the terminology of the tabu search, the tree control structure in the SB algorithm, discussed in Section 2.4, may be regarded as a long-term memory that helps us to guide the search into previously unexplored parts of the feasible region. From the perspective of the SB heuristic, we apply tabu search both to feasible full schedules for JS-TWT and to partial schedules in which some machines are currently assumed to have infinite capacity. This is a relatively unexplored idea in SB algorithms. One excellent implementation of this idea is supplied by Balas and Vazacopoulos (1998) for the classical job shop scheduling problem. Furthermore, we underline that there is no random element incorporated into our algorithms, and by simply putting more effort into the tree search in the SB heuristic, we can ensure that progressively improved solutions are constructed. In our opinion, combined with the repeatability of results, this is an important edge of our approach over existing algorithms for JS-TWT built on random operators, e.g., those by Kreipl (2000), De Bontridder (2005), and Essafi et al. (2008).

Another significant contribution of our work is a new approach for solving a generalized single-machine weighted tardiness problem that arises as a subproblem in the SB heuristic. The original subproblem definition is due to Pinedo and Singer (1999) and Pinedo (2008), but our proposed solution method for this problem derives from our earlier work on the single-machine earliness/tardiness (E/T) scheduling problem in Bulbul et al. (2007) and yields both a lower bound and a feasible solution for the subproblem.

As pointed out earlier in this section, all local search algorithms designed for JS-TWT up until now base their neighborhood definitions on a single adjacent pairwise interchange, except for Kreipl (2000) who

perform up to three adjacent pairwise interchanges, each on a different machine. In this paper, we adapt an insertion-type neighborhood definition by Balas and Vazacopoulos (1998), originally developed for  $Jm//C_{max}$ , to JS-TWT. A move in this neighborhood may reverse several disjunctive arcs simultaneously (see Section 2.3) and generalizes adjacent pairwise interchanges. We argue that this neighborhood definition and Kreipl's neighborhood definition have complementary properties. We are not aware of such a dual neighborhood definition in the context of our problem, and the computational results attest to the advantages.

In Sections 2.1 through 2.4, we explain the ingredients of our state-of-the-art SB heuristic for JS-TWT in detail. Our computational results are presented in Section 3 followed by our concluding remarks in Section 4.

- **2. Solution Approach** The basic framework of our solution approach for JS-TWT is defined by the shifting bottleneck heuristic originally proposed by Adams et al. (1988) for  $Jm//C_{max}$ . The SB algorithm is an iterative machine-based decomposition technique. The fundamental idea behind this general scheduling heuristic is that the overall quality of a schedule is determined by the schedules of a limited number of machines or workcenters. Thus, the primary effort in this algorithm is spent in prioritizing the machines which dictates the order in which they are scheduled and then scheduling each machine one by one in this order. The essential ingredients of any SB algorithm are a disjunctive graph representation of the problem, a subproblem formulation that helps us both to identify and schedule the machines in some order defined by an appropriate machine criticality measure, and a rescheduling step that re-evaluates and modifies previous scheduling decisions. In the following sections, we introduce and examine each of these steps in detail in order to design an effective SB method for JS-TWT.
- **2.1 Disjunctive Graph Representation** The SB heuristic is a machine-based decomposition approach, and the disjunctive graph establishes the relationship between the overall problem and the subproblems. The disjunctive graph representation was first proposed by Roy and Sussman (1964) and is illustrated in Figure 1. In this figure, the job routes are given by  $M_1 = \{o_{11}, o_{21}\}$ ,  $M_2 = \{o_{22}, o_{12}, o_{32}\}$ , and  $M_3 = \{o_{13}, o_{23}, o_{33}\}$ .

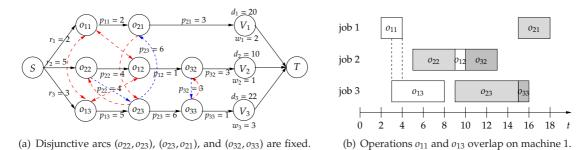


Figure 1: Disjunctive graph representation for JS-TWT.

Those in red are deleted. Operations on machine 1 may overlap.

In the disjunctive graph G(N,A), the node set N is given by  $N=\{S,T\} \bigcup (\cup_{j=1}^n M_j) \bigcup (\cup_{j=1}^n \{V_j\})$ , where S and T are the dummy source and sink nodes which mark the start of operations in the job shop at time zero and the completion of all operations, respectively. Node  $V_j$ ,  $j=1,\ldots,n$ , is referred to as the terminal node for job j and is associated with the completion of all operations of job j. In addition to these, we have one node per operation  $o_{ij} \in \cup_{j=1}^n M_j$ . The arc set  $A = A_C \cup A_D$  is composed of two types of arcs, where the set of arcs  $A_C = (\cup_{j=1}^n \{(S,o_{[1]j)})\} \bigcup (\cup_{j=1}^n \{(o_{[k-1]j},o_{[k]j})|k=2,\ldots,|M_j|\}\} \bigcup (\cup_{j=1}^n \{(o_{[lM_j|l]j},V_j)\}\} \bigcup (\cup_{j=1}^n \{(V_j,T)\}$ , and  $A_D = \cup_{i=1}^m \{(o_{ij},o_{ik})|o_{ij},o_{ik} \in J_i,o_{ij} \neq o_{ik}\}$  are referred to as the conjunctive and disjunctive arcs, respectively. The conjunctive arcs depicted by solid lines in Figure 1(a) enforce the precedence constraints among the operations of the same job, and the disjunctive arcs illustrated by dashed lines in Figure 1(a) are employed for modeling the machine capacity constraints.

For each scheduling decision that  $o_{ij}$  precedes  $o_{ik}$  on machine i, we add the disjunctive arc  $(o_{ij}, o_{ik})$  to a set  $A_D^S$  while discarding the other one. This is referred to as fixing (or orienting) a pair of disjunctive arcs. If  $A_D^S$  incorporates exactly one of each pair of disjunctive arcs and the resulting graph  $G'(N, A_C \cup A_D^S)$ 

is acyclic, then G' corresponds to a semi-active feasible schedule for JS-TWT. Moreover, the operation and job completion times are determined by the longest paths in G', where  $LP^{G'}(n_1, n_2)$  represents the length of the longest path from node  $n_1$  to node  $n_2$  in G'. Then, the completion time  $C_{ij}(G')$  of operation  $o_{ij} \in (\bigcup_{j=1}^n M_j)$  is given by  $C_{ij}(G') = LP^{G'}(S, o_{ij}) + p_{ij}$ . Similarly, the completion time of job j in G' is computed as  $C_j(G') = LP^{G'}(S, V_j)$ , and the objective value corresponding to the schedule associated with G' is computed as  $\sum_{j=1}^n w_j \max(0, C_j(G') - d_j)$ . An algorithm of complexity O(nm) by Bellman (1958) determines the longest paths in G' from S to every other node in the network. Finally, note that if  $A_D^S$  is missing both arcs in one or several disjunctive pairs then G' corresponds to a relaxation in which several operations may be performed in parallel on a machine. Refer to Figure 1 for an example.

The SB heuristic starts with no machine scheduled, i.e., we initially have  $G'(N, A_C \cup \emptyset)$ . Then, at each iteration the arcs corresponding to the sequence of operations of the current bottleneck machine are inserted into  $A_D^S$  until all machines are scheduled. The disjunctive graph has several roles in this process. First, given any selection  $A_D^S \subseteq A_D$  of disjunctive arcs we determine the earliest start and completion times of the operations in the single-machine subproblems by the head and tail calculations in G'. As a byproduct, we also obtain the objective value associated with the schedule corresponding to G'. Second, if we detect a cycle in G' we conclude that the current selection of disjunctive arcs  $A_D^S$  is not feasible.

**2.2 Single-Machine Subproblems** A fundamental issue in any SB algorithm is to define an appropriate single-machine subproblem. Initially, the capacity constraints of all machines are relaxed by removing all disjunctive arcs. Then, the algorithm proceeds by scheduling one machine at each iteration until all machines are scheduled. The major issue at hand here is the order in which the machines are scheduled. It has been observed by many authors that the ultimate quality of the solution depends on this order to a large extent. For instance, see Aytug et al. (2002). The basic rationale of the SB framework mandates that given the set of currently scheduled machines  $\mathcal{M}^S \subset \mathcal{M}$ , where  $\mathcal{M}$  denotes the set of all machines, we evaluate the impact of scheduling each unscheduled machine  $i \in (\mathcal{M} \setminus \mathcal{M}^S)$  on the overall objective. We designate the machine deemed most critical according to some machine criticality measure as the next bottleneck machine. The common school of thought is that deferring the scheduling decisions on the current bottleneck machine any further would ultimately degrade the objective even more significantly. Thus, the objective of the single-machine subproblem is to capture the effect of scheduling a currently unscheduled machine on the overall objective function accurately. In our SB algorithm, the machine criticality measure is the objective value of the subproblem developed and discussed in detail in the sequel. At each iteration of our SB heuristic, one subproblem is set up and solved per unscheduled machine  $i \in (M \setminus M^S)$ , and the machine with the largest subproblem objective value is specified as the current bottleneck machine  $i^b$ . Then,  $i^b$  is added to  $\mathcal{M}^S$  and the required disjunctive arcs for  $i^b$  are inserted into  $A_D^S$  before proceeding with the next iteration of the SB heuristic. The interested reader is referred to Aytug et al. (2002) for alternate machine criticality measures.

In developing the subproblem in the SB heuristic for JS-TWT, we follow the presentation in Pinedo (2008) in Section 7.3 and propose an effective solution method for the resulting generalized single-machine weighted tardiness problem. Assume that a subset of the machines  $\mathcal{M}^S$  has already been scheduled at the start of some iteration, and the corresponding job completion times  $C_j(G'(\mathcal{M}^S))$ ,  $j=1,\ldots,n$ , are available through the longest path calculations on a graph  $G'(\mathcal{M}^S) = G'(N,A_C \cup A_D^S(\mathcal{M}^S))$ , where the set of disjunctive arcs  $A_D^S(\mathcal{M}^S)$  is constructed according to the schedules of the machines in  $\mathcal{M}^S$ . Our goal is to set up a single-machine subproblem for each machine  $i \in (\mathcal{M} \setminus \mathcal{M}^S)$  that computes a measure of criticality and an associated schedule for this machine if it were to be scheduled next. Clearly, the overall objective value does not decrease if the disjunctive arcs for a newly scheduled machine are inserted into  $G'(\mathcal{M}^S)$ . Thus, while solving the single-machine subproblems we would like to refrain from increasing the job completion times any further. To this end, we observe that if an operation  $o_{ij}$  to be performed on machine i is not completed by a local due date  $d_{ij}^k$ , then we delay the completion of job k at a cost of  $w_k$  per unit time. The local due date  $d_{ij}^k$  depends on the longest path from  $o_{ij}$  to  $V_k$  in  $G'(\mathcal{M}^S)$  and is determined as  $d_{ij}^k = \max(d_k, C_k(G'(\mathcal{M}^S))) - LP^{G'(\mathcal{M}^S)}(o_{ij}, V_k) + p_{ij}$ . We set  $d_{ij}^k = \infty$  if there is no path from  $o_{ij}$  to  $V_k$ . Consequently, the objective function of the subproblem for machine i is given by

$$\sum_{0:i \in I_i} h_{ij}(C_{ij}) = \sum_{0:i \in I_i} \sum_{k=1}^n w_k \max(0, C_{ij} - d_{ij}^k), \tag{1}$$

where  $C_{ij}$  is the completion time of operation  $o_{ij}$  in the subproblem, and  $h_{ij}(C_{ij})$  is the associated cost function. We observe that  $h_{ij}(C_{ij}) = \sum_{k=1}^{n} w_k \max(0, C_{ij} - d_{ij}^k)$  is the sum of n piecewise linear convex cost functions which implies that it is piecewise linear and convex. For instance, in Figure 1(a) machines 2 and 3 are already scheduled. The length of the longest paths from S to  $V_j$ ,  $j = 1, \ldots, 3$ , are computed as 18, 13, and 16, respectively. Based on these values, the cost functions for the subproblem of machine 1 are calculated and depicted in Figure 2.

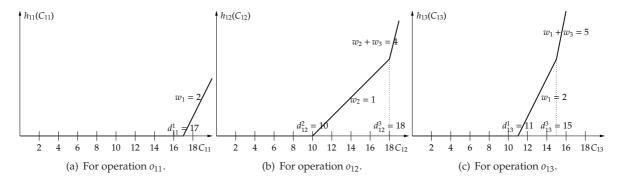


Figure 2: The subproblem cost functions for the operations on machine 1. See Figure 1(a).

The analysis in this section allows us to formulate the single-machine subproblem of machine  $i \in (\mathcal{M} \setminus \mathcal{M}^S)$  in the SB heuristic as a generalized single-machine weighted tardiness problem  $1/r_j/\sum_j h_j(C_j)$ , where the ready time of job j on machine i is given by the length of the longest path from S to  $o_{ij}$  in  $G'(\mathcal{M}^S)$ . For the subproblem of machine 1 in Figure 1(a), the ready times of the operations  $o_{11}$ ,  $o_{12}$ , and  $o_{13}$  are determined as 2, 9, and 3, respectively. This problem is a generalization of the strongly  $\mathcal{NP}$ -hard single-machine weighted tardiness problem  $1/r_j/\sum w_j T_j$  (Lenstra et al. (1977)). Therefore, Pinedo (2008) proposes to solve  $1/r_j/\sum_j h_j(C_j)$  by a generalization of the ATC dispatching rule due to Vepsalainen (1987). Note that Pinedo and Singer (1999) develop the single-machine subproblem in their shifting bottleneck algorithm for JS-TWT by taking a slightly different perspective; however, their subproblem solution approach is also based on the ATC rule. In contrast, we adapt the algorithms by Bulbul et al. (2007) originally developed for the single-machine weighted E/T scheduling problem to our generalized single-machine weighted tardiness problem.

Bulbul et al. (2007) propose a two-step heuristic in order to solve the single-machine weighted E/T scheduling problem  $1/r_j/\sum_j(\epsilon_j E_j+w_jT_j)$ , where  $E_j$  stands for the earliness of job j and  $\epsilon_j$  is the corresponding earliness cost per unit time. In the first step, each job j is divided into  $p_j$  unit jobs, and these unit jobs are assigned over an appropriate planning horizon H by solving a transportation problem TR as defined below:

(TR) 
$$\min \sum_{j} \sum_{t \in H \atop t \ge r_j + 1} c_{jt} X_{jt}$$
 (2)

$$\sum_{\substack{t \in H \\ t \ge r_j + 1}} X_{jt} = p_j \qquad \forall j, \tag{3}$$

$$\sum_{\substack{j \\ t \ge t_i + 1}} X_{jt} \le 1 \qquad \forall t \in H, \tag{4}$$

$$X_{it} \ge 0 \qquad \forall j, \ \forall t \in H, \ t \ge r_i + 1, \tag{5}$$

where  $X_{jt}$  is set to 1 if a unit job of job j is processed in the interval (t-1,t] at a cost of  $c_{jt}$ , and 0 otherwise. Moreover, if the cost coefficients  $c_{jt}$  are chosen carefully, then the optimal objective value of TR provides a tight lower bound on the optimal objective value of the original problem. Clearly, the schedule obtained from the optimal solution of this transportation problem incorporates preemptions; however, the authors observe that more expensive jobs are scheduled more or less contiguously and close to their positions in the optimal non-preemptive schedule while inexpensive jobs are preempted more frequently. Thus, in the second step the information provided in the optimal solution of this preemptive relaxation is exploited in devising several primal heuristics with small optimality gaps for the original non-preemptive problem.

The success of the approach outlined above relies essentially on the cost coefficients. The key to identifying a set of valid cost coefficients is to ensure that the cost of a non-preemptive schedule in the transportation problem is no larger than that in the original non-preemptive problem. This property does immediately lead to the result that the optimal objective value of TR is a lower bound on that of the original non-preemptive problem because the set of all feasible non-preemptive schedules is a subset of the set of all preemptive schedules. Bulbul et al. (2007) propose the cost coefficients below for  $1/r_i/\sum_j(\epsilon_j E_j + w_j T_j)$ :

$$c_{jt} = \begin{cases} \frac{\epsilon_j}{p_j} \left[ (d_j - \frac{p_j}{2}) - (t - \frac{1}{2}) \right], & \text{if } t \le d_j, \text{ and} \\ \frac{w_j}{p_j} \left[ (t - \frac{1}{2}) - (d_j - \frac{p_j}{2}) \right], & \text{if } t > d_j. \end{cases}$$
 (6)

We generalize the cost coefficients in (6) for our problem, where  $c_{ijt}$  stands for the cost of processing one unit job of operation  $o_{ij}$  on machine i during the time interval (t - 1, t]:

$$c_{ijt} = \sum_{k=1 \atop t>d_{ij}^k}^n \frac{w_k}{p_{ij}} \left[ (t - \frac{1}{2}) - (d_{ij}^k - \frac{p_{ij}}{2}) \right]. \tag{7}$$

Our single machine subproblems  $1/r_j/\sum_j h_j(C_j)$  in the SB heuristic are regular, i.e., the objective is non-decreasing in the completion times. This implies that no job will ever finish later than  $\max_j r_j + P$ , where P denotes the sum of the operation processing times on the associated machine, in an optimal non-preemptive solution. Therefore, it suffices to define the planning horizon H as  $H = \{k | k \in \mathbb{Z}, \min_j r_j + 1 \le k \le \max_j r_j + P\}$  while solving the lower bounding problem TR. Next, we show that the optimal objective value of TR yields a valid lower bound for  $1/r_j/\sum_j h_j(C_j)$  with the cost coefficients given in (7). The structure of the proof follows that of Theorem 2.2 in Bulbul et al. (2007). For brevity of notation, we omit the machine index i in the derivations.

Theorem 2.1 For an instance of  $1/r_j/\sum_j h_j(C_j)$  with n operations, where  $h_j(C_j) = \sum\limits_{k=1}^n w_k \max(0,C_j-d_j^k)$ , the optimal objective value  $z_{TR}^*$  of the transportation problem (2)-(5) with the cost coefficients  $c_{jt} = \sum\limits_{k=1 \atop j>d_j^k} \frac{w_k}{p_j} \left[ \left(t-\frac{1}{2}\right) - \left(d_j^k - \frac{p_j}{2}\right) \right]$  for  $j=1,\ldots,n$ ,  $t\in H$ , solved over a planning horizon  $H=\{k|k\in\mathbb{Z}, \min_j r_j+1\le k\le \max_j r_j+P\}$  provides a lower bound on the optimal objective value  $z^*$  of  $1/r_j/\sum_j h_j(C_j)$ .

PROOF. Any non-preemptive optimal schedule for  $1/r_j/\sum_j h_j(C_j)$  is also feasible for TR if each job is divided into  $p_j$  consecutive unit jobs. The proof is then completed by showing that any non-preemptive optimal schedule incurs no larger cost in TR than that in the original non-preemptive problem.

In the following analysis, we investigate the cost incurred by any job j in a non-preemptive optimal schedule. A job j which completes at time  $C_j$  incurs a cost  $z_j^k$  in TR with respect to each of the due dates  $d_j^k$ , k = 1, ..., n. If  $C_j \le d_j^k$ , then  $z_j^k = 0$ . Otherwise, we need to distinguish between two cases. If  $C_j \ge d_j^k + p_j$ , then we have

$$z_{j}^{k} = \frac{w_{k}}{p_{j}} \sum_{t=C_{i}-p_{i}+1}^{C_{j}} \left[ (t - \frac{1}{2}) - (d_{j}^{k} - \frac{p_{j}}{2}) \right] = w_{k} (C_{j} - d_{j}^{k}),$$

which is identical to the cost incurred by job j in the original non-preemptive problem with respect to  $d_i^k$ . On the other hand, if  $p_i \ge 2$  and  $C_i = d_i^k + x$ , where  $1 \le x \le p_i - 1$ , then

$$z_{j}^{k} = \frac{w_{k}}{p_{j}} \sum_{t=d_{j}^{k}+1}^{d_{j}^{k}+x} \left[ (t - \frac{1}{2}) - (d_{j}^{k} - \frac{p_{j}}{2}) \right] = w_{k}x \left[ \frac{x + p_{j}}{2p_{j}} \right] < w_{k}x = w_{k}(C_{j} - d_{j}^{k}),$$

because  $x < p_i$ . Thus, the total cost  $z_i$  accumulated by job j in TR is

$$z_j = \sum_{k=1}^n z_j^k = \sum_{t=C_i - p_i + 1}^{C_j} c_{jt} \le \sum_{k=1}^n w_k \max(0, C_j - d_j^k) = h_j(C_j)$$

for all possible values of  $C_j$  in the planning horizon H. The desired result  $z_{TR}^* \leq \sum_j z_j \leq z^*$  follows by summing over all jobs.

In the optimal solution of TR for machine i, operations on machine i may be preempted at integer points in time. Thus, upon solving the transportation problem we need to apply a heuristic to its optimal solution to construct a feasible schedule for the original non-preemptive problem  $1/r_j/\sum_j h_j(C_j)$ . For this step, we directly use the heuristics proposed by Bulbul et al. (2007). The interested reader is referred to this work for further details. Ultimately, the sequence of operations in the non-preemptive feasible solution dictates which disjunctive arcs on machine i are fixed for the next iteration of the SB heuristic.

Theoretically, the lower bound based on TR is only computed in pseudo-polynomial time because the planning horizon H depends on the sum of the operation processing times. In addition, the SB heuristic is an iterative approach which implies that this lower bounding problem is solved many times during the course of the heuristic. Thus, using this computationally expensive solution method for our subproblems needs some justification. First, we point out that the planning horizon in TR may be reduced considerably by a simple observation. Since all cost coefficients in TR are non-negative and jobs may be preempted at integer points in time, no unit job will be ever be assigned to a time period larger than  $t_{\text{max}}$ , where  $t_{\text{max}}$  is the optimal objective value of  $1/r_i$ ,  $pmtn/C_{\text{max}}$ . This problem may be solved in  $O(n \log n)$  time by sorting the operations in non-decreasing order of their ready times and then scheduling any unit job that is available as early as possible. A similar reasoning for the planning horizon is applied by Runge and Sourd (2009) in order to compute a valid lower bound for a preemptive singlemachine E/T scheduling problem based on the transportation problem. Second, very large instances of the transportation problem can be solved very effectively by standard solvers and the single-machine instances derived from JS-TWT in our computational study do not have more than 20 jobs. Third, in our computational study in Section 3 we demonstrate that the proposed solution method for the subproblems is viable. Forth, by scaling down the due dates, ready times, and the processing times in an instance of JS-TWT appropriately, we can decrease the time expended in solving the transportation problems in the SB heuristic significantly at the expense of losing some information for extracting a good job processing sequence from the subproblems. This idea is further developed in Section 3, and our numerical results indicate that this approach does not lead to a major loss in solution quality while it reduces the computation times.

Finally, we discuss an issue inherent in our subproblem definition. In the SB heuristic, the goal of the subproblem definition is to predict the effect of scheduling one additional machine  $i \in (M \setminus M^S)$  on the overall objective function. To this end, we associate a cost function  $h_{ij}(C_{ij})$  with each operation  $o_{ij}$  on machine i which is an estimate of the cost of completing operation  $o_{ij}$  at time  $C_{ij}$  after the disjunctive arcs on machine i are fixed. Then, an estimate of the total increase in the overall objective after scheduling machine i is given by the sum of these individual effects  $\sum_{o_{ij} \in J_i} h_{ij}(C_{ij})$ . In some cases, this subproblem definition may lead to a "double-counting" as illustrated by the instance in Figure 3.

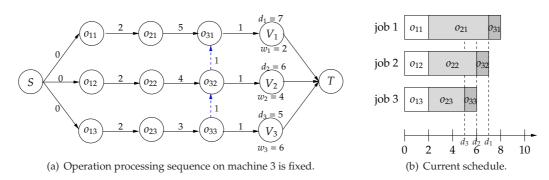


Figure 3: Double counting in the subproblems.

In Figure 3(a), the job processing sequence on machine 3 is fixed, and the corresponding schedule is depicted in Figure 3(b) with an objective value of 12. In the subproblem for machine 2, all ready times

<sup>&</sup>lt;sup>1</sup>Instances of JS-TWT with 10 machines and 15 operations per machine are already regarded as very large instances for this problem. The most famous standard benchmark problem set consists of instances with 10 machines and 10 operations per machine. For more details, see Section 3.

are 2, and the cost functions are plotted in Figure 4(a). The optimal solution of this subproblem yields  $C_{23} = 5$ ,  $C_{22} = 9$ ,  $C_{21} = 14$  with an objective value of 32. Thus, the optimal solution of the subproblem estimates that the overall objective will increase from 12 to 12+32=44 after the disjunctive arcs ( $o_{23}$ ,  $o_{22}$ ) and ( $o_{22}$ ,  $o_{21}$ ) are fixed. However, the resulting schedule in Figure 4(b) bears a total cost of only 38. Further

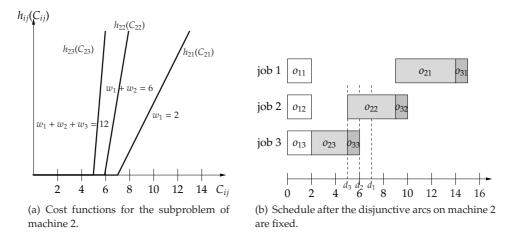


Figure 4: Double counting in the subproblems.

analysis reveals that in the subproblem we shift operation  $o_{22}$  to the right for 3 units of time ( $C_{22} = 6$  in Figure 3(b)) at a cost of 6 per unit time, and operation  $o_{21}$  is pushed later for 7 units of time ( $C_{21} = 7$  in Figure 3(b)) at a cost of 2 per unit time, resulting in a total cost of 32. However, if we investigate the resulting overall schedule in Figure 4(b) in detail after the disjunctive arcs on machine 2 are fixed, we conclude that the cost of pushing  $o_{21}$  later is already partially incorporated in the cost of delaying  $o_{22}$  for 3 units of time. Thus, the cost of shifting  $o_{21}$  for 3 units of time at a cost of 2 per unit time is counted twice in the subproblem objective. Summarizing, we emphasize that the operation cost functions in the subproblems may fail to take into account complicated cross effects from fixing several disjunctive arcs simultaneously. We do not have an immediate remedy for this issue and leave it as a future research direction. However, our numerical results in Section 3 attest to the reasonable accuracy of the bottleneck information and the job processing sequences provided by our subproblems.

There is one additional complication that may arise while solving the subproblems in any SB heuristic. Fixing the disjunctive arcs according to the job processing sequences of the scheduled machines may introduce directed paths in the disjunctive graph between two operations on a machine that is yet to be scheduled. Such paths impose start-to-start time lags between two operations on the same machine, and ideally they have to be taken into account while solving the single-machine subproblems. These so-called delayed precedence constraints (DPCs) have been examined in detail by several researchers, mostly in the context of the SB algorithms developed for  $Jm//C_{\rm max}$ . For instance, see Dauzere-Peres and Lasserre (1993). In this paper, our subproblem definition generalizes the strongly NP-hard single-machine weighted tardiness problem, and we are not aware of any previously existing good algorithm for its solution, even in the absence of DPCs. Thus, we solve the subproblems without accounting for the DPCs, and then check whether the solution provided causes any infeasibility. This task is accomplished by checking for directed cycles while updating the disjunctive graph  $G'(M^S)$  according to the operation sequence of the latest bottleneck machine. If necessary, feasibility is restored by applying local changes to the job processing sequence on the bottleneck machine. Moreover, in our computational study we observe that only a few DPCs have to be fixed per instance solved which further justifies our approach.

**2.3 Rescheduling by Tabu Search** The last fundamental component of an SB heuristic is rescheduling which completes one full iteration of the algorithm. The goal of rescheduling is to re-optimize the schedules of the previously scheduled machines given the decisions for the current bottleneck machine. It is widely observed that the performance of an SB algorithm degrades considerably if the rescheduling step is omitted. For instance, see Demirkol et al. (1997). In classical SB algorithms, such as that in Pinedo and Singer (1999), rescheduling is accomplished by removing each machine  $i \in (\mathcal{M}^S \setminus \{i^b\})$ , where  $i^b$  is the current bottleneck machine, from the set of scheduled machines  $\mathcal{M}^S$ , and then updating the job processing sequence on this machine before adding it back to  $\mathcal{M}^S$ . Generally, SB algorithms perform

several full cycles of rescheduling until no further improvement is achieved in the overall objective.

The re-optimization step of the shifting bottleneck procedure may be regarded as a local search algorithm, where the neighborhood is defined by the set of all schedules that may be obtained by changing the job processing sequence on one machine only as discussed by Balas and Vazacopoulos (1998). Intrinsically, all local search algorithms visit one or several local optima on their trajectory, and their ultimate success depends crucially on their ability to escape from the neighborhood of the current local optimum with the hope of identifying a more promising part of the feasible region. This is often referred to as diversification while searching for the best solution in the current neighborhood is known as *intensification*. For diversification purposes, a powerful strategy and a recent trend in heuristic optimization is to combine several neighborhoods. If the diversification procedures in place do not allow us to escape from the region around the current local optimum given the current neighborhood definition, then switching to an alternate neighborhood definition may just achieve this goal. Motivated by this observation, and following suit with Balas and Vazacopoulos (1998) we replace the classical rescheduling step in the SB heuristic discussed in the preceding paragraph by a local search algorithm. However, while Balas and Vazacopoulos (1998) employ a guided local search algorithm based on the concept of neighborhood trees for diversification purposes, we instead propose a tabu search algorithm. We also note that Balas and Vazacopoulos (1998) design a shifting bottleneck algorithm for  $Jm//C_{max}$ while we solve JS-TWT.

From a practical point of view, JS-TWT is a substantially harder problem to solve compared to the classical job shop scheduling problem  $Jm//C_{max}$ . However, in both problems the concept of a critical path plays a fundamental role. In  $Jm//C_{max}$ , the objective is to minimize the length of the longest path from a dummy source node *S* to a dummy sink node *T*, while in JS-TWT the objective is a function of *n* critical paths from S to  $V_i$ , j = 1, ..., n. (See Figure 1.) Therefore, local search algorithms or metaheuristics designed for JS-TWT generally rely on neighborhoods originally proposed for  $Jm//C_{max}$  as pointed out in Section 1 while they take the necessary provisions to deal with the dependence of the objective on several critical paths with varying degrees of importance. The local search component based on tabu search incorporated into our SB algorithm features two contributions compared to the existing literature. First, we adapt a neighborhood generation mechanism proposed by Balas and Vazacopoulos (1998) for  $Jm//C_{max}$  to JS-TWT. This generalized interchange (GI) neighborhood generator reverses the directions of one or several disjunctive arcs on a given machine simultaneously, and thus is more general than the previous neighborhood definitions applied to JS-TWT. Up to date, all neighborhood generators employed for JS-TWT reverse the direction of a single disjunctive arc by applying an adjacent pairwise interchange to the job processing sequence of one of the machines. Second, the multiple adjacent interchange (MAI) neighborhood generation scheme of Kreipl (2000) for JS-TWT, originally due to Suh (1988), is used together with the neighborhood described above after some improvements. Consequently, a degree of diversification is directly built into our neighborhood generation mechanism. Our main motivation here is that these two neighborhood generation schemes have complementary properties. The neighborhood generator by Balas and Vazacopoulos (1998) applies a general interchange procedure to the job processing sequence of one machine only while the neighborhood by Kreipl (2000) may apply up to three adjacent pairwise interchanges simultaneously, each to the job processing sequence of a distinct machine. Thus, these two neighborhoods complement each other and facilitate escaping from local optima during the tabu search algorithm presented next. We refer the interested reader to Bulbul (2010) where we discuss in significant detail how we adapt the original GI neighborhood to JS-TWT and present an enhancement to the MAI neighborhood for improved computational performance.

Our tabu search method in Algorithm 1 employed in the re-optimization step of our SB approach for JS-TWT is classical in many aspects when evaluated standalone, and we omit a detailed description for space considerations and only underline some of its defining properties. For further details, including the specific values of the search parameters, please refer to Bulbul (2010). However, we emphasize that the overall value and computational effectiveness of our approach is due to the successful integration and interplay of tabu search with the tree search component of the SB method. We revisit this issue at the end of Section 2.4. In Algorithm 1, the neighborhood generator  $N(x_k)$  in Step 5 may take three different forms given a current solution  $x_k$  at some iteration of the tabu search. If  $N(x_k) = N_{GI}(x_k)$  or  $N(x_k) = N_{MAI}(x_k)$ , then only the GI or MAI neighborhoods are invoked, respectively. If  $N(x_k) = N_{G/MAI}(x_k) = N_{GI}(x_k) \cup N_{MAI}(x_k)$ , then both types of neighborhoods are calculated around the current solution  $x_k$ . In Section 3, we observe that the combined neighborhood leads to significantly improved performance. In contrast to

## Algorithm 1: Re-optimization by tabu search in the SB algorithm for JS-TWT.

**input**: Current disjunctive graph *G'*, the associated operation and job completion times, the tail lengths from every node to all terminal nodes, and the objective function value.

```
1 x_0 is the initial solution defined by G', z(x_0) is the associated objective value;
2 x^* = x_0 is the current best solution, z^* = z(x_0) is the current best objective value;
3 Initialize the tabu list as TL = \emptyset, terminate = false, set the iteration counter k = 0;
   while do not terminate do
       Identify all solutions in the neighborhood N(x_k) of x_k. Determine the priority of each x \in N(x_k)
       depending on the critical path(s) it belongs to;
       Evaluate at least l_1^{TS} and at most u_1^{TS} solutions in N(x_k) in non-increasing order of their priorities.
 6
       Pick the next solution x';
      if (x' is not available) or (z* is not improved over the last u_2^{TS} iterations) then
 7
           terminate = true;
 8
 9
       else
           Update x^*, z^* if necessary. Update the tabu list TL;
10
          x_{k+1} = x', k = k + 1;
11
       end
12
13 end
```

the classical makespan minimization problem in a job shop, a disjunctive arc may participate in several different critical paths in JS-TWT, each with a different contribution to the overall objective function. Thus, we prioritize the interchanges in the current neighborhood in Step 5 before we evaluate each of these solutions by longest path calculations. To this end, a weight is assigned to each critical path, and the priority of an interchange is determined by the sum of the weights of the critical paths it affects. We experimented with several different weight functions for the critical paths and concluded that the

best performing one for a critical path from S to  $V_j$  is given by:  $U_j = \left\{ \begin{array}{l} 1, & \text{if } C_j(G') > d_j, \text{ and } \\ 0, & \text{otherwise} \end{array} \right\}$ .

Alternate measures involve assigning an equal weight to each critical path, regardless of whether the corresponding job is tardy or not, or accounting for the tardiness weight of the corresponding job. We implement a first-improve neighborhood search strategy instead of a best-improve strategy that would traverse the entire neighborhood before selecting the next solution due to the computational burden imposed by a potentially large number of neighboring solutions. An important enhancement is left out in the description in Algorithm 1. Once the while-loop in Steps 4-13 terminates under the weight function  $U_i$ , j = 1, ..., n, described above, we continue the search by setting  $U_i = 0$  for all j for a fixed number of iterations (5 iterations seems to work well in practice) starting from the current best solution  $x^*$  before re-invoking the tabu search with the original weight function. This procedure helps to diversify the search around  $x^*$ , and if two successive executions of the while-loop with the original weight function do not improve z\*, then the re-optimization step is completed. In our tabu search algorithm, the length of the tabu list is not fixed, but a tabu tenure is associated with each tabu move inserted into the list. That is, a move is deleted from the list after a fixed number of iterations which is a function of the number of disjunctive arcs in G' at the time the move is added to the tabu list. A discussion of the specific forms of the tabu moves requires a precise description of the neighborhood generators and is relegated to Bulbul (2010). We conclude this section by pointing out that the number of parameters in our tabu search algorithm is kept minimal which is a significant advantage. Note that one of the major criticisms against metaheuristics is that their performance generally depends on a large number of parameters that need to be tuned properly which is a hard and time consuming endeavor.

**2.4 Tree Search** The SB procedure as described in this paper in its original form up until here terminates in m iterations since a new bottleneck machine is added to the set of scheduled machines  $\mathcal{M}^S$  at each iteration. While this method yields reasonably good results frequently and fairly quickly, many researchers have observed that changing the sequence in which the machines are scheduled leads to greatly improved results in general. For instance, both Adams et al. (1988) and Pinedo and Singer (1999) run a search over the set of possible orders in which the machines may be scheduled in their SB

heuristics for  $Jm//C_{max}$  and JS-TWT, respectively. In both cases, a partial enumeration tree is constructed over this search space due to the prohibitively large number of permutations of m machines even for small m. We follow suit with these authors and pick different orders in which the machines are added to  $\mathcal{M}^S$ . Our computational results in Section 3 indicate that the extra effort is well-spent.

Each node  $vx(\mathcal{M}^S)$  of the enumeration tree corresponds to an *ordered* set  $\mathcal{M}^S$  and the associated disjunctive graph  $G'(N, A_C \cup A_D^S)$  in the SB heuristic, where the order in  $\mathcal{M}^S$  prescribes the sequence of scheduling the machines in the SB heuristic. At the root node,  $\mathcal{M}^S = \emptyset$  and  $A_D^S = \emptyset$ . A child node is obtained by appending a machine  $i \in (\mathcal{M} \setminus \mathcal{M}^S)$  to  $\mathcal{M}^S$  and inserting the necessary disjunctive arcs for machine i into  $A_D^S$  as a result of solving the associated single-machine subproblem. Node  $vx(\mathcal{M}^S)$  is at level  $|\mathcal{M}^S|$  of the tree, and the relationship between the level and the number of children of  $vx(\mathcal{M}^S)$  is expressed by a vector  $\beta = (\beta_0, \dots, \beta_{m-1})$ , where  $\beta_l$  represents the maximum number of children for a node at level l of the tree. Thus, for a tree node  $vx(\mathcal{M}^S)$  we rank the machines in  $\mathcal{M} \setminus \mathcal{M}^S$  in non-increasing order of their respective subproblem objective function values and create a child node for each of the  $\beta_{|\mathcal{M}^S|}$  most critical machines. The vector  $\beta$  is generally selected such that the number of children are decreasing with l. This is in alignment with the fundamental idea of the SB heuristic that the earlier scheduling decisions matter more and is also followed by Adams et al. (1988). In contrast, Pinedo and Singer (1999) set  $\beta_l, l = 1, \dots, m-1$ , to a constant. The size of the partial enumeration tree is a major determinant of the overall running time of the SB heuristic, and we cannot generally afford more than two or three children per node.

We follow a depth-first-search (DFS) strategy in our partial enumeration. Our primary incentive here is to get a feasible solution for JS-TWT early during the search procedure. The objective value of the current best feasible schedule is then employed in our fathoming rule which further restricts the size of the search tree and reduces the running time. To this end, we define an  $m \times m$  matrix F, where  $F_{il}$ , i = 1, ..., m, l = 1, ..., m, is an estimate of the increase in the objective function if machine i is scheduled in lth order in the SB heuristic. Whenever machine i is appears in lth order in  $\mathcal{M}^S$  at a node  $vx(\mathcal{M}^S)$ , we update  $F_{il}$  as

$$F_{il} = \min(F_{il}, \Delta), \tag{8}$$

where  $\Delta$  represents the difference of the objective values associated with  $vx(\mathcal{M}^S)$  and its parent node. Then, a conservative estimate of the lowest objective function value that may be obtained by extending the schedule associated with  $vx(\mathcal{M}^S)$  to a feasible schedule for JS-TWT is given by

$$\underline{z}(vx(\mathcal{M}^{S})) = z(vx(\mathcal{M}^{S})) + \sum_{i \in \mathcal{M} \setminus \mathcal{M}^{S}} \left( \min_{|\mathcal{M}^{S}| + 1 \le l \le m} F_{il} \right), \tag{9}$$

where  $z(vx(\mathcal{M}^S))$  is the objective value associated with  $vx(\mathcal{M}^S)$ . Given the best available objective value  $z^*$  for JS-TWT, we fathom  $vx(\mathcal{M}^S)$  if  $\underline{z}(vx(\mathcal{M}^S)) \geq z^*$ . For the reliability of the estimate in (9), we only apply the fathoming rule if each machine  $i \in (\mathcal{M} \setminus \mathcal{M}^S)$  has been scheduled at least  $l_1^{tree}$  times at one of the levels  $|\mathcal{M}^S| + 1, \ldots, m$ , before. Moreover, we do not invoke the fathoming rule at levels smaller than a predetermined threshold value  $l_2^{tree}$ . The exact values of these parameters of  $l_1^{tree}$  and  $l_2^{tree}$  are specified in Section 3. To the best of our knowledge, this control structure for fathoming nodes in the partial enumeration tree which incorporates an estimate of the impact of scheduling the currently unscheduled machines is novel for SB algorithms. A pseudo-code of how a node is processed in the partial enumeration tree is available in Bulbul (2010).

We conclude this section by discussing the synergy between the tree search described above and the tabu search applied during the re-optimization step. At any leaf node of the search tree, the tabu search is applied to a feasible schedule for JS-TWT that results from a distinct order of scheduling the machines. Thus, we may also think of the tree search over the sequence of scheduling the machines as a long-term memory in the context of tabu search. This helps us to further diversify the tabu search, leading to significant gains in solution quality in many cases. In addition, we can directly control the running time of the SB algorithm by controlling the size of the tree which is determined by the vector  $\beta$  and the fathoming parameters. Our entire framework relies on a deterministic mechanism, and thus we can guarantee that the SB algorithm will not terminate with a worse solution if we expand the search tree, barring rare corner cases resulting from fathoming. In our opinion, combined with repeatability this is a significant advantage of our approach in comparison to other (meta-)heuristics based on random search operators.

3. Computational Study We designed our computational experiments with several goals in mind. In the first part of our study, we demonstrate that there exists a synergy between the tabu search in Section 2.3 employed during the re-optimization step in our SB-TS heuristic and the tree search in Section 2.4. In addition, we provide evidence that the combined generalized interchange/multiple adjacent interchange (G/MAI) neighborhood in the tabu search performs on average better than both the GI and MAI neighborhoods put into use individually. The GI neighborhood appears to be superior to the MAI neighborhood in general. These results should prompt more research on neighborhood generators for JS-TWT (and for  $Jm//C_{max}$ ) that reverse several disjunctive arcs in a single move as well as on integrated neighborhoods with complementary properties. Furthermore, if the subproblem definition is appropriate and the associated solution procedure is effective, then we expect to come across high-quality solutions early during the SB-TS heuristic. Results pointing in this direction are provided. In the second part of our study, we focus on the single-machine subproblems solved in the SB-TS algorithm. We study the quality of the solutions obtained from the subproblems by comparing them to the corresponding optimal solutions. One potential drawback of our subproblem definition stems from the fact that the planning horizon in the transportation problem depends on the sum of the operation processing times. As mentioned in Section 2.2, we argue that this issue may be partially addressed by scaling the down the original due dates, ready times, and the processing times appropriately, and then applying SB-TS to the scaled instance. The resulting job processing sequences of the machines are then fed back into the original instance. We develop this idea in more detail in this section, and our numerical results indicate that this approach does not lead to a major loss in solution quality while reducing the computation times. In the final part of our study, we compare our algorithms against existing approaches in the literature based on standard benchmark instances for JS-TWT. SB-TS can also solve classical makespan instances with no modifications required, and we present a limited set of results for well-known hard instances of  $Jm//C_{\rm max}$ .

The standard set of benchmark instances for JS-TWT with 10 machines and 10 jobs are due to Pinedo and Singer (1999) who modify 22 well-known instances of  $Jm//C_{max}$  by adding due dates and unit tardiness weights for their purposes. For job j, the due date is set as  $d_j = r_j + \lfloor f * \sum_{i=1}^m p_{ij} \rfloor$ , where f is referred to as the due date tightness factor, and assumes one of the values 1.3, 1.5, or 1.6. The unit tardiness weights are set to 1, 2, and 4 for 20%, 60%, and 20% of the jobs, respectively, in line with the distribution of customer order priorities observed in practice. The optimal solutions for these instances are obtained by Singer and Pinedo (1998); however, it appears that in this paper the branch-and-bound algorithm was either stopped prematurely or the due dates were inadvertently set too tight because solutions better than those reported by Singer and Pinedo (1998) appear in subsequent research. Kreipl (2000), De Bontridder (2005), and Essafi et al. (2008) all demonstrate the quality of their algorithms on this set of instances, and we follow suit. In addition, Essafi et al. (2008) create a new set of benchmark instances for JS-TWT based on the instances created by Lawrence (1984) and frequently used for  $Jm//C_{max}$ . These instances cover a range of sizes from  $5 \times 10 \ (m \times n)$  to  $10 \times 30$ , and Essafi et al. (2008) adapt these instances to JS-TWT by following the procedure described above. We also present results for this new set of instances.

The algorithms we developed were implemented in Visual Basic (VB) under Excel. The transportation problems were solved by IBM ILOG CPLEX 9.1 through the VB interface provided by the IBM ILOG OPL 3.7.1 Component Libraries. The numerical experiments were performed on a single core of an HP Compaq DX 7400 computer with a 2.40 GHz Intel Core 2 Quad Q6600 CPU and 3.25 GB of RAM running on Windows XP. The Excel/VB environment was selected for ease and speed of development at the expense of computational speed, and an equivalent C/C++ implementation would probably be several times faster. This point should be taken into account while evaluating the times reported in our study.

**3.1** Tree Search, Tabu Search, and Neighborhood Generators In our first set of experiments, we solve 22 instances of size  $10 \times 10$  due to Pinedo and Singer (1999) using three types of neighborhoods for different tree sizes. The results are reported in Table 1. The table consists of three parts, one for each possible value of f = 1.3, 1.5, and 1.6. The instance names are listed in the first column and the associated optimal objective values from Singer and Pinedo (1998) are given in the next column. The associated value of f is appended to the name of the instance. As discussed in Section 2.4, the size of the search tree for identifying a good sequence of scheduling the machines in the SB heuristic is controlled by a parameter  $\beta = (\beta_0, \ldots, \beta_{m-1})$ , where  $\beta_l$  represents the maximum number of children for a node at level l of the tree.

(3,2,2,2,2,1,1,1,1), (3,2,2,3,2,2,1,1,1,1), and (3,2,2,3,3,2,1,1,1,1). Moreover, the values of the parameters  $l_1^{tree}$  and  $l_2^{tree}$  which control the fathoming rule in (9) are set to 3 and 5, respectively. For each value of  $\beta$ , the SB-TS algorithm is run three times on a given instance by selecting the neighborhood generator in the tabu search as GI, MAI, or the combined neighborhood G/MAI. The objective function values for each combination of the possible values of  $\beta$  and the neighborhood generator are presented in columns 6-15 in Table 1. For these experiments, re-optimization is invoked each time a new machine is scheduled. This is referred to as full re-optimization and indicated by "RF" attached to  $\beta$  in the column headers of Table 1. In addition, in order to set the baseline and illustrate the synergy between the tabu search and the tree search we first obtain a feasible solution for JS-TWT by selecting only one bottleneck machine at each level and then apply tabu search to this feasible solution. These results are reported in columns 3-5 under "(1,1,1,1,1,1,1,1,1)-RL," where "RL" stands for "re-optimization at a leaf node only." In all tables in this section, we designate an optimal solution obtained by a heuristic by appending a "\*" to the associated objective value. Furthermore, objective values which are strictly better than those reported by Singer and Pinedo (1998) appear in bold. The average optimality gap over 22 associated instances and the number of instances solved to optimality are presented in rows with headers "Avg. Gap(%)" and "# Opt.," respectively. A row with the header "Avg. T.(sec.)" provides the average time elapsed until the best solution is identified in a given run in real seconds over 22 associated instances. Note that a positive objective value obtained by SB-TS for an instance with zero optimal objective value has to be excluded from the computation of the average optimality gap. Thus, as an alternate measure we calculate the sum of the weighted tardiness values for 22 instances and compute the gap of this number with respect to the corresponding sum of the optimal objective values. This performance measure is labeled as "Total Gap(%)."

The results reveal several important observations and trends. First, the combined neighborhood G/MAI is superior to both the GI and MAI neighborhoods for all instances and across all performance measures when these neighborhoods are used in isolation. These results verify our claims in Section 2.3 that the GI and MAI neighborhoods feature complementary properties and combining them incorporates a degree of diversification directly into the neighborhood definition. Furthermore, the GI neighborhood consistently outperforms the MAI neighborhood for f = 1.3. For instances with looser due dates, the picture is more mixed. Second, we observe that the sequence of scheduling the machines in the shifting bottleneck heuristic has a significant effect on the solution quality. Trying out different orders is crucial to the overall success of the SB-TS algorithm. The trade-off between solution quality and solution time is clearly illustrated as we move from (1,1,1,1,1,1,1,1,1,1)-RL toward (3,2,2,3,3,2,1,1,1,1)-RF in Table 1. Note that the tree parameters are selected such that the search tree under the setting (1,1,1,1,1,1,1,1,1,1)-RF is a subset of the search tree under the setting (2,2,2,1,1,1,1,1,1,1)-RF, and so on, and the solution quality improves from left to right in Table 1. However, the benefits of using a larger tree level off from (3,2,2,2,2,1,1,1,1)-RF to (3,2,2,3,2,2,1,1,1,1)-RF and then to (3,2,2,3,3,2,1,1,1,1)-RF. That is, the tree parameters provide us with a powerful tool to trade-off solution quality and solution time given the deterministic nature of SB-TS, and the tree search may be regarded as a long-term memory from the perspective of tabu search. The results under (1,1,1,1,1,1,1,1,1)-RL clearly state that generating an initial feasible solution for JS-TWT and then applying the proposed tabu search yields poor solutions. The bottom line is that a synergy is created by embedding the tabu search into the shifting bottleneck framework. Third, SB-TS yields excellent solutions in reasonable times. Over 66 instances, the SB-TS heuristic with the tree parameters (3,2,2,3,2,2,1,1,1,1)-RF and the combined neighborhood generator G/MAI provides 42 optimal solutions with an average optimality gap of 2.92% in an average computation time of 223 seconds. The corresponding performance measures for (3,2,2,3,3,2,1,1,1,1)-RF and G/MAI are 44 optimal solutions, an average optimality gap of 2.12%, and an average computation time of 280 seconds, respectively. In Figure 5, we present a detailed analysis of the solution quality versus the solution time and the number of feasible schedules constructed for JS-TWT. For the results with the tree parameters (3,2,2,3,3,2,1,1,1,1)-RF and the G/MAI neighborhood, we take a snapshot of the optimality gaps after 60, 120, 180, 300, 450, and 600 seconds of solution time and depict the empirical cumulative distributions of these gaps in Figure 5(a). A similar figure is produced for the number of leaf nodes traversed in the search tree in Figure 5(b), where each leaf node corresponds to a feasible schedule for JS-TWT. In these figures, gaps larger than 100% appear as 100%. Also, if the objective value is positive for an instance with a zero optimal objective value, the gap is set to 100%. In Figure 5(a), we observe that more than 1/3 of the instances (23 instances) are solved to optimality in 60 seconds, while this figure

Table 1: Effect of the tree parameters and the neighborhood generators on the performance of the SB-TS heuristic.

|  | (1,1,1,1          | (1,1,1,1,1,1,1,1,1)-RL | 1)-RL    | (1,1,1,1,1   | 1,1,1,1,1,1)-RF | 1-      | (2,2,2,1,1,1,1,1,1,1)-RF | 1,1,1,1,   | 1,1)-RF | (3,2,2,2,  | ,2,2,1,1,1,1)-RF | (,1)-RF           | (3,2,2,3,        | ,2,2,1,1,1,1)-RF | 1,1)-RF          | (3,2,2,3,     | 3,3,2,1,1,1,1)-RF | ,1)-RF            |
|--|-------------------|------------------------|----------|--------------|-----------------|---------|--------------------------|------------|---------|------------|------------------|-------------------|------------------|------------------|------------------|---------------|-------------------|-------------------|
| Instance   Opt.  | MAI               |                        | G/MAI    | MAI          | O IS            | G/MAI   | MAI                      | OID        | G/MAI   | MAI        | IJ               | G/MAI             | MAI              | IS               | G/MAI            | MAI           | IS                | G/MAI             |
|  | 2554              | 2252                   | 2467     | 2082         | 1957            | 2024    | 1569                     | 1462       | 1608    | 1563       | 1462             | 1487              | 1445             | 1462             | 1462             | 1445          | 1462              | 1462              |
| ω  | 937               | 1219                   | 930      | 1071         | 829             | 228     |                          | 521        | 446     | 447        | 449              | 436*              | 447              | 449              | 436*             | 436*          | 436*              | 436*              |
| ن<br>1   | 1430              | 1783                   | 1367     | 1570         | 1519            | 1337    | _                        | *691       | 1250    | 1169*      | 1169*            | 1169*             | 1169*            | 1169*            | 1169*            | 1169*         | 1169*             | 1169*             |
| <i>ω</i>   | 1017              | 1227                   | 1219     | 1073         | 1353            | 1017    |                          | 936        | *668    | *668       | *668             | *668              | *668             | *668             | *668             | *668          | *668              | *668              |
| <i>ω</i>   | 1518              | 1177                   | 1061     | 1521         | 963             | 974     |                          | 696        | 963     | *626       | *626             | *626              | *626             | 929*             | *626             | *626          | *676              | *626              |
| <u>හ</u>   | 1467              | 1723                   | 1441     | 2083         | 1226            | 1440    |                          | 1226       | 1129    | 1146       | 1036             | 955               | 1146             | 1036             | 955              | 1111          | 1024              | 955               |
| <i>ω</i>   | 1117              | 1440                   | 922      | 286          | 1136            | 878     |                          | 676        | *608    | 802*       | 802*             | *608              | 802*             | 802*             | 802*             | 802*          | 802*              | *608              |
| κi   | 868               | 1283                   | 1140     | 604          | 912             | 463*    |                          | 463*       | 463*    | 463*       | 463*             | 463*              | 463*             | 463*             | 463*             | 463*          | 463*              | 463*              |
| €.   | 1838              | 2207                   | 1796     | 1084         | 1268            | 1344    |                          | 1084       | 1084    | 1084       | 1084             | 1084              | 1084             | 1084             | 1084             | 1084          | 1084              | 1084              |
| 8  | 1581              | 1997                   | 1269     | 1220         | 1095            | 970     |                          | 1012       | 877     | 971        | 877              | 877               | 970              | 877              | 877              | 929           | 877               | 877               |
| la24_1.3 835   | 1163              | 1086                   | 857      | 626          | 1091            | 1051    |                          | 946        | 839     | 855        | 832*             | 832*              | 839              | 835*             | 835*             | 835*          | 832*              | 832*              |
| mt10_1.3   1368  | 1806              | 1710                   | 1786     | 1767         | 1814            | 1777    |                          | 1685       | 1638    | 1653       | 1363*            | 1363*             | 1397             | 1363*            | 1363*            | 1397          | 1363*             | 1363*             |
| orb01_1.3 2568   | 4466              | 3608                   | 3608     | 3252         | 2933            | 2914    |                          | 2605       | 2914    | 2839       | 2568*            | 2630              | 2839             | 2568*            | 2630             | 2763          | 2568*             | 2630              |
| orb02_1.3 1412   | 1856              | 2077                   | 1990     | 2418         | 1774            | 1842    |                          | 1671       | 1659    | 1408*      | 1408*            | 1408*             | 1408*            | 1408*            | 1408*            | 1408*         | 1408*             | 1408*             |
| orb03_1.3 2113   | 4039              | 4088                   | 3406     | 3371         | 3408            | 3223    |                          | 3026       | 2719    | 2222       | 2176             | 2186              | 2222             | 2176             | 2115             | 2221          | 2176              | 2115              |
| orb04_1.3 1623   | 2750              | 2316                   | 2502     | 2482         | 1977            | 1999    |                          | 1963       | 1999    | 1676       | 1844             | 1652              | 1676             | 1844             | 1652             | 1676          | 1806              | 1652              |
| orb05_1.3 1593   | 2290              | 2388                   | 2174     | 1840         | 2044            | 2098    | ` '                      | 1293*      | 1761    | 1738       | 1593*            | 1667              | 1593*            | 1593*            | 1593*            | 1593*         | 1593*             | 1593*             |
| orb06_1.3   1792   | 4008              | 3651                   | 3527     | 3371         | 3334            | 3077    |                          | 2059       | 2090    | 1982       | 1844             | 1790*             | 1982             | 1843             | 1790*            | 1982          | 1794              | 1790*             |
| orb07_1.3 590  | 1003              | 1003                   | 1003     | 838          | 268             | 735     |                          | 672        | 979     | 616        | 658              | 919               | 616              | 657              | 616              | 616           | 642               | 616               |
| orb08_1.3 2429   | 4348              | 4841                   | 4307     | 3893         | 4250            | 2898    |                          | 3024       | 2580    | 2541       | 2624             | 2503              | 2503             | 2661             | 2503             | 2503          | 2661              | 2453              |
| orb09_1.3 1316   | 2564              | 2453                   | 2047     | 1661         | 1639            | 1571    |                          | 1592       | 1571    | 1316*      | 1576             | 1316*             | 1316*            | 1316*            | 1316*            | 1316*         | 1316*             | 1316*             |
| orb10_1.3   1679   | 2353              | 1959                   | 2079     | 2230         | 2810            | 2444    |                          | 2157       | 1895    | 1813       | 1937             | 1801              | 1809             | 1801             | 1801             | 1809          | 1759              | 1801              |
| Total Gap(%)   | 66.18             | 67.90                  | 51.67    | 46.36        | 41.35           | l —     |                          | 16.01      | 12.49   | 6.54       | 4.65             |                   | 4.50             | 3.37             | 1.47             | 3.91          | 2.78              | 1.30              |
| Avg. Gap(%)  | 90.59             | 74.62                  | 53.49    | 47.81        | 40.78           | _       |                          | 14.69      | 10.33   | 5.90       | 4.33             |                   | 4.08             | 3.12             | 1.29             | 3.42          | 2.47              | 1.20              |
| # Opt.   | 0                 | 0                      | 0        | 0            | 0               | _       | 0                        | 8          | 33      | ^          | 10               | 11                | ∞                | 11               | 12               | 10            | 12                | 12                |
| Avg. T.(sec.)  | 3.93              | 3.87                   | 4.34     | 6.26         | 6.91            | 8.00    |                          | 26.74      | 31.53   | 139.88 1   | 167.00           | _                 | 223.60           | 191.29           | 282.63           | 304.84        | 267.63            | $356.19_{+}$      |
| abz05_1.5   69   | 225               | 221                    | 186      | 166          | 110             | 75      | 114                      | 96         | 75      | 75         | 75               | 70                | 75               | 75               | 70               | *69           | *69               | *69               |
|  | *0                | *0                     | *0       | *0           | *               | *0      | *0                       | *0         | *0      | *0         | *                | *0                | *0               | *0               | *0               | *0            | *0                | *0                |
| la16_1.5 166   | 284               | 336                    | 283      | 322          | 270             | 239     | 168                      | 169        | 178     | 166*       | 168              | 166*              | 166*             | 168              | $166^{*}$        | 166*          | 166*              | $166^{*}$         |
|  | 304               | 397                    | 586      | <b>5</b> 60* | 268             | 268     | 260*                     | 260*       | 260*    | 260*       | <b>5</b> 60*     | <sup>*</sup> 260* | 260*             | 260*             | 260*             | 260*          | 260*              | <sup>*</sup> 260* |
|  | 150               | 351                    | 200      | 83           | 74              | 34*     | 36                       | 9 i        | *48     | 34*        | 3 <del>4</del> * | 34*               | 34*              | 34*              | 34*              | 34*           | 34*               | 34*               |
| $\begin{vmatrix} 1a19_{-1.5} & 21 \\ 1.59.4.5 & 2 \end{vmatrix}$ | 297               | 434                    | 216      | 56           | 110             | 208     | 56                       | 54         | 104     | 42         | 52               | 23                | 45               | 42               | 23               | 42            | 21*               | 23                |
|  | 800               | 143                    | 27.      | ¢            | 4.              | <u></u> | *                        | *          | *       | *          | *                | *                 | *                | - *              | ī ě              | *             | *                 | - *               |
|  | 90                | 76                     | 0/1      | 71           | 4 i             | 71      |                          |            |         | . C        |                  |                   | . C              |                  |                  |               | . C               | . O               |
| 1a22_1.5 196   | 90c<br>77         | 492<br>54              | 504<br>* | 604<br>16    | 245             | 340     | 196*<br>2*               | 196*<br>2* | *96I    | 196*<br>2* | 196,<br>**       | *6<br>*c          | 196 <sub>*</sub> | *96I             | 196 <sub>*</sub> | *96I          | 196*<br>**        | 196¥              |
| ı ز<br>0   | 30                | , c                    | 1 2      | 120          | 7 T             | 1 5     | 1 2 2                    | 4 5        | 7 7     | ٥ 4        | ۹ څ              | ٥<br>۱            | ٥<br>۱ ډ         | 0<br>1 ¢         | 4 %              | 1 °           | ٥<br>۱ %          | 1 0               |
| C  | 220<br>287<br>287 | 4.54<br>4.85           | 747      | 130<br>794   | 638             | 131     | 107<br>495               | 74<br>427  | 100     | 92<br>444  | 427<br>777       | 304*              | 92<br>444        | 427              | 394*             | 39 <u>4</u> * | 427               | 304*              |
| orb01_1.5   1098   | 2158              | 2034                   | 1835     | 1970         | 1700            | 1326    | 1819                     | 1700       | 1326    | 1442       | 1238             | 1326              | 1381             | 1238             | 1202             | 1330          | 1238              | 1202              |
| _  | _                 |                        |          |              |                 |         |                          |            | -[      |            |                  |                   |                  |                  |                  |               |                   |                   |

|                 | (1,1,1, | (1,1,1,1,1,1,1,1,1)-RL | ,1)-RL      | (1,1,1,1,   | ,1,1,1,1,1,1)-RF | ,1)-RF      | (2,2,2,1    | (2,2,2,1,1,1,1,1,1,1)-RF | 1,1)-RF | (3,2,2,2,   | 3,2,2,2,2,1,1,1,1)-RF | (,1)-RF     | (3,2,2,3,  | (3,2,2,3,2,2,1,1,1,1)-RF | (,1)-RF    | (3,2,2,3    | (3,2,2,3,3,2,1,1,1,1)-RF | ,1)-RF      |
|-----------------|---------|------------------------|-------------|-------------|------------------|-------------|-------------|--------------------------|---------|-------------|-----------------------|-------------|------------|--------------------------|------------|-------------|--------------------------|-------------|
| Instance   Opt. | MAI     | 0 15                   | G/MAI       | MAI         | 15               | G/MAI       | MAI         | I5                       | 3/MAI   | MAI         | IJ                    | G/MAI       | MAI        | GI                       | G/MAI      | MAI         | IJ                       | G/MAI       |
| ن<br>           |         | 1211                   | 069         | 442         | 422              | 413         | 330         | 345                      | 322     | 292*        | 292*                  | 322         | 292*       | 292*                     | 322        | 292*        | 292*                     | 292*        |
|                 | _       | 2548                   | 2578        | 1872        | 1571             | 1275        | 1021        | 1220                     | 1098    | 991         | 928                   | 896         | 991        | 928                      | 952        | 991         | 928                      | 928         |
| ıċ              |         | 1223                   | 1011        | 358*        | 631              | 622         | 358*        | 448                      | 358*    | 358*        | 358*                  | 358*        | 358*       | 358*                     | 358*       | 358*        | 358*                     | 358*        |
| orb05_1.5 405   | 1242    | 1154                   | 1059        | 009         | 557              | 531         | 529         | 547                      | 405*    | 405*        | 441                   | 402*        | 405*       | 441                      | 402*       | 405*        | 441                      | 402*        |
| 4               |         | 1014                   | 692         | 1180        | 1034             | 775         | 536         | 269                      | 775     | 524         | 520                   | 426*        | 524        | 426*                     | 456*       | 524         | 426*                     | 456*        |
| orb07_1.5 50    | 238     | 270                    | 264         | 134         | 202              | 141         | 132         | 144                      | *05     | 20*         | 20*                   | 20*         | 20*        | 20*                      | 20*        | 20*         | 20*                      | 20*         |
| $\overline{}$   | (1      | 1751                   | 1519        | 1906        | 1767             | 1023*       | 1539        | 1414                     | 1023*   | 1292        | 1399                  | 1023*       | 1205       | 1340                     | 1023*      | 1205        | 1340                     | 1023*       |
|                 |         | 984                    | 1086        | 525         | 394              | 306         | 306         | 374                      | 297*    | 297*        | 334                   | *297*       | 297*       | 330                      | 297*       | 297*        | 330                      | 297*        |
| orb10_1.5 346   |         | 1300                   | 1131        | 747         | 918              | 672         | 575         | 553                      | 615     | 537         | 424                   | 424         | 458        | 424                      | 424        | 458         | 424                      | 424         |
| Total Gap(%)    | 162.81  | 163.90                 | 127.76      | 89.31       | 72.08            | 42.64       |             | 34.74                    | 18.97   | 16.36       | 13.11                 | 90.9        | 12.83      | 10.52                    | 3.88       | 11.17       | 10.07                    | 3.03        |
| •               | 358.58  | 423.50                 |             | 126.51      | 135.07           | 87.78       | 34.53       | 38.53                    | 31.46   | 12.63       | 13.45                 | 3.33        | 10.87      | 9.79                     | 2.71       | 9.63        | 4.56                     | 2.03        |
| #Opt.           |         | $\vdash$               |             | 8           | 1                | 4           |             | rV                       | 11      | 13          | 10                    | 15          |            | 11                       | 15         | 15          | 14                       | 17          |
| Avg. T.(sec.)   | 8.99    | 9.45                   | 12.04       | 10.69       | 12.45            | 11.13       | 41.25       | 45.13                    | 30.11   | 134.54      | 195.79                | 106.31      | 186.22     | 231.90                   | 155.68     | 260.79      | 319.30                   | 260.67      |
| abz05_1.6  0    | *0      | *0                     | *0          | *0          | *0               | *0          | *0          | *0                       | *0      | *0          | *0                    | *0          | *0         | *0                       | *0         | *0          | *0                       | *0          |
| abz06_1.6 0     | *0      | *0                     | *0          | *0          | *0               | *0          | *0          | *0                       | *0      | *0          | *0                    | *0          | *0         | *0                       | *0         | *0          | *0                       | *0          |
|                 |         | 48                     | *0          | *0          | *0               | *0          | *0          | *0                       | *0      | *0          | *                     | *0          | *0         | *0                       | *0         | *0          | *0                       | *0          |
| la17_1.6 65     |         | •                      | <b>65</b> * | <b>6</b> 2* | <b>62</b> *      | <b>62</b> * | <b>6</b> 2* | <b>6</b> 2*              | *69     | <b>6</b> 2* | <b>6</b> 2*           | <b>62</b> * | 65*        | <b>6</b> 2*              | 65*        | <b>6</b> 2* | <b>6</b> 2*              | <b>65</b> * |
| la18_1.6 0      | *0      | *0                     | *0          | *0          | *0               | *0          | *0          | *0                       | *0      | *0          | *0                    | *0          | *0         | *0                       | *0         | *0          | *0                       | *0          |
| la19_1.6 0      | *0      | *0                     | *0          | *0          | *0               | *0          | *0          | *0                       | *0      | *0          | *0                    | *0          | *0         | *0                       | *0         | *0          | *0                       | *0          |
|                 | *0      | *0                     | *0          | *0          | *0               | *0          | *0          | *0                       | *0      | *0          | *0                    | *0          | *0         | *0                       | *0         | *0          | *0                       | *0          |
| la21_1.6 0      | *0      | *0                     | *0          | *0          | *0               | *0          | *0          | *0                       | *0      | *0          | *0                    | *0          | *0         | *0                       | *0         | *0          | *0                       | *0          |
|                 | 87      | 85                     | 4           | *0          | *                | *0          | *0          | *0                       | *<br>*  | *           | *                     | *0          | *          | *0                       | *<br>*     | *           | *0                       | *0          |
| la23_1.6   0    | *0      | *0                     | *0          | *0          | *0               | *0          | *0          | *0                       | *0      | *0          | *0                    | *0          | *0         | *0                       | *0         | *0          | *0                       | *0          |
| la24_1.6 0      | 20      | 16                     | *0          | 21          | 18               | *0          | *0          | *0                       | *0      | *           | *                     | *0          | *0         | *0                       | *0         | *0          | *0                       | *0          |
|                 | 184     | 184                    | 184         | 184         | 979              | 287         | 184         | 186                      | 184     | 176         | 184                   | 155         | 176        | 184                      | 155        | 176         | 184                      | 155         |
| ц)              | 1524    | 1334                   | 862         | 1169        | 875              | 1113        | 1046        | 875                      | 881     | 836         | 829                   | 276         | 836        | 619                      | 276        | 821         | 619                      | 619         |
|                 | 346     | 354                    | 234         | 98          | 132              | 94          | 98          | 104                      | 28      | 28          | 28                    | 25          | 28         | 28                       | 25         | 28          | 28                       | 52          |
| <u> </u>        | _       | 1311                   | 782         | 779         | 645              | 1013        | 602         | 902                      | 546     | 533         | 533                   | 461         | 533        | 533                      | 461        | 533         | 461                      | 461         |
|                 |         | 259                    | 143         | 96          | 96               | *99         | 9           | *99                      | *99     | *99         | *99                   | *99         | *99        | *99                      | *99        | *99         | *99                      | *99         |
| _               | 295     | 275                    | 279         | 330         | 458              | 303         | 181         | 211                      | 193     | 181         | 193                   | 181         | 181        | 193                      | 181        | 181         | 193                      | 181         |
| orb06_1.6 31    | 775     | 1367                   | 652         | 304         | 388              | 275         | 84          | 69                       | -67     | 38          | 38                    | 31*         | 38         | 38                       | 31*        | 37          | 38                       | 31*         |
| orb07_1.6 0     | 34      | 12                     | *0          | 9           | 16               | *0          | *0          | *                        | *       | *0          | *                     | *0          | *0         | *                        | *          | *           | *0                       | *0          |
| 9               | _       | 1702                   | 1282        | 1025        | 1072             | 1325        | 883         | 795                      | 843     | 716         | 716                   | 701         | 675        | 716                      | 672        | 675         | 716                      | 672         |
| orb09_1.6 66    |         | 290                    | 233         | 157         | 181              | 111         | 111         | 166                      | 111     | *99         | *99                   | *99         | *99        | *99                      | *99        | *99         | *99                      | *99         |
| orb10_1.6 76    | 220     | 169                    | 187         | 278         | 396              | 88          | 96          | 198                      | 88      | 84          | 124                   | 84          | 84         | 108                      | 84         | 84          | 92                       | 78          |
| Total Gap(%)    |         | 230.30                 |             | 112.30      | 119.73           | 109.64      | 51.61       | 47.72                    | 37.20   | 24.68       | 27.02                 | 16.67       | 22.87      | 17.03                    | 15.39      | 22.16       | 13.14                    | 8.18        |
| Avg. Gap(%)     | 22.22   | 554.89<br>8            | 126.98      | 110.46      | 154.87           | 02.70       |             | 34.47<br>13              | 18.23   | 8.64<br>14  | 11.57                 |             | 8.54<br>14 | 8.93<br>41               | 4.74<br>15 | 8.U/<br>14  | 7.19<br>71               | 3.17<br>15  |
| Ave. T.(sec.)   | 17      | 8.50                   | 8.92        | 12.02       | 13.72            | 12.96       | 24.17       | 30.37                    | 26.32   | 110.04      | 165.57                | 149.35      | 143.81     | 219.97                   | 229.28     | 199.91      | 317.74                   | 223.46      |
|                 |         |                        |             |             |                  |             | -           |                          |         |             |                       |             | . [        |                          |            | Ш           |                          |             |

increases to 42% (28 instances) in 120 seconds. After 600 seconds of solution time, 58% of the instances (38 instances) are solved to optimality, and 76% (50 instances) and 83% (55 instances) of the instances are within 5% and 10% of optimality, respectively. Intuitively, if the shifting bottleneck framework performs well, then good solutions should be identified early in the tree. This intuition is verified in Figure 5(b). For 11% of the instances (7 instances), an optimal solution is obtained after re-optimization at the first leaf node, while 1/3 of the instances (22 instances) are solved to optimality after visiting at most 10 leaf nodes in the search tree.

One specific idea that involves scaling the data is discussed in the next section in order to reduce the solution times. In addition, there are several avenues we may explore in the future in order to decrease the computational effort expended in SB-TS. Computing the longest paths approximately in order to evaluate the solutions in the neighborhood of the current solution in the tabu search would be a first priority because a significant portion of the total solution time in SB-TS is devoted to computing longest paths from scratch. See Balas and Vazacopoulos (1998) and Essafi et al. (2008) for approximate move evaluations. We also reckon that SB-TS is amenable to parallelization as different branches in the search tree may be assigned to different processing units. It may also be possible to do warm starts in the subproblems if similar instances of the transportation problem are solved at different points in time during the course of the shifting bottleneck algorithm. Furthermore, a viable alternative to our solution approach for the subproblems may be adapting the efficient exact algorithm developed by Tanaka and Fujikuma (2008) for single-machine scheduling problems with unforced idle time and a general objective to our case.

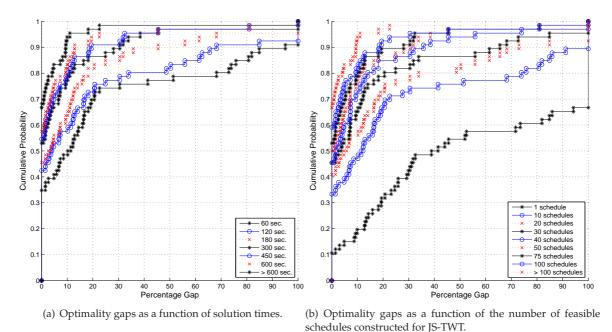


Figure 5: The progress of the optimality gaps in the SB-TS heuristic.

**3.2 Subproblems** In this section, we first analyze the quality of the preemptive lower bounds and the feasible solutions obtained for the subproblems in the SB-TS heuristic. To this end, we export all 22,281 subproblems solved during the course of the shifting bottleneck algorithm while applying SB-TS to the instances in Table 1 with the tree parameters (2,2,2,1,1,1,1,1,1,1)-RF and the G/MAI neighborhood. We solve these instances optimally using a standard single-machine time-indexed formulation, first introduced by Dyer and Wolsey (1990), and plot the empirical cumulative distribution of the optimality gaps in Figure 6. The nonpositive gaps are associated with the lower bounds given by the transportation problem, and the nonnegative gaps correspond to the the feasible non-preemptive solutions constructed based on the processing sequences extracted from the optimal solution of the transportation problem as discussed in Section 2.2. All gaps larger than 100% appear as 100%, and if the objective function value of a non-preemptive feasible solution is positive for an instance with a zero optimal objective value, the gap is set to 100%. Figure 1 reveals that more than 60% of the subproblems are solved optimally

for all values of f while in about 20% of the instances either the objective value is at least twice the optimal objective value or an optimal solution cannot be identified for an instance with a zero optimal objective value. Furthermore, the lower bound obtained from the transportation problem is identical to the optimal non-preemptive objective value in more than 40% of the instances for f = 1.5, 1.6, while this number drops to 20% for f = 1.3. In about 10% of the instances, the preemptive lower bound is zero while the optimal objective value is positive which corresponds to a -100% optimality gap for the transportation problem. Summarizing, the quality of the information provided by the transportation problem is frequently sufficient to construct good feasible solutions for the single-machine subproblems; however there is room for improvement. For example, instances with zero lower bounds are difficult. In such cases, there typically exists a large number of alternate optimal solutions in the transportation problem, and extracting a good sequence for constructing a feasible solution is tricky. We note that the lower bound is zero in 67% of the cases in which the gap of the feasible solution is 100% in Figure 6.

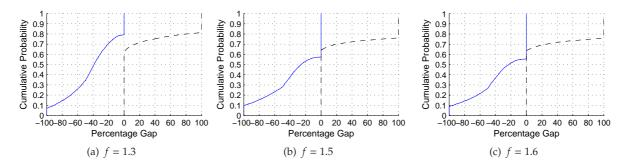


Figure 6: Solution quality of the lower and upper bounds obtained from the subproblems.

|                  |              | f =          | 1.3          |              |              | f =          | 1.5          |              |              | f =          | 1.6          |              |
|------------------|--------------|--------------|--------------|--------------|--------------|--------------|--------------|--------------|--------------|--------------|--------------|--------------|
| Instance         | $\sigma = 1$ | $\sigma = 2$ | $\sigma = 3$ | $\sigma = 4$ | $\sigma = 1$ | $\sigma = 2$ | $\sigma = 3$ | $\sigma = 4$ | $\sigma = 1$ | $\sigma = 2$ | $\sigma = 3$ | $\sigma = 4$ |
| abz05            | 1462         | 1409         | 1450         | 1487         | 69*          | 69*          | 72           | 69*          | 0*           | 0*           | 0*           | 0*           |
| abz06            | 436*         | 449          | 436*         | 496          | 0*           | 0*           | 0*           | 0*           | 0*           | 0*           | 0*           | 0*           |
| la16             | 1169*        | 1169*        | 1169*        | 1169*        | 166*         | 180          | 170          | 180          | 0*           | 0*           | 0*           | 0*           |
| la17             | 899*         | 899*         | 899*         | 939          | 260*         | 263          | 263          | 260*         | 65*          | 84           | 90           | 81           |
| la18             | 929*         | 936          | 936          | 986          | 34*          | 34*          | 34*          | 66           | 0*           | 0*           | 0*           | 0*           |
| la19             | 955          | 955          | 1024         | 948*         | 23           | 21*          | 58           | 53           | 0*           | 0*           | 0*           | 0*           |
| la20             | 805*         | 805*         | 867          | 866          | 1            | 2            | 3            | 13           | 0*           | 0*           | 0*           | 0*           |
| la21             | 463*         | 463*         | 468          | 475          | 0*           | 0*           | 39           | 41           | 0*           | 0*           | 0*           | 0*           |
| la22             | 1084         | 1086         | 1086         | 1090         | 196*         | 196*         | 196*         | 281          | 0*           | 0*           | 0*           | 2            |
| la23             | 877          | 835*         | 892          | 879          | 2*           | 4            | 6            | 2*           | 0*           | 0*           | 0*           | 0*           |
| la24             | 835*         | 835*         | 835*         | 835*         | 82*          | 94           | 107          | 114          | 0*           | 0*           | 0*           | 0*           |
| mt10             | 1363*        | 1363*        | 1397         | 1397         | 394*         | 443          | 396          | 413          | 155          | 176          | 177          | 177          |
| orb01            | 2630         | 2568*        | 2568*        | 2568*        | 1202         | 1282         | 1141         | 1309         | 619          | 569          | 667          | 661          |
| orb02            | 1408*        | 1434         | 1434         | 1434         | 292*         | 292*         | 353          | 378          | 52           | 52           | 52           | 64           |
| orb03            | 2115         | 2194         | 2314         | 2200         | 928          | 952          | 918*         | 918*         | 461          | 461          | 422*         | 477          |
| orb04            | 1652         | 1652         | 1652         | 1623*        | 358*         | 369          | 397          | 397          | 66*          | 66*          | 80           | 96           |
| orb05            | 1593*        | 1593*        | 1593*        | 1667         | 405*         | 405*         | 405*         | 405*         | 181          | 181          | 181          | 217          |
| orb06            | 1790*        | 1844         | 2047         | 1844         | 426*         | 426*         | 426*         | 524          | 31*          | 40           | 36           | 36           |
| orb07            | 616          | 593          | 593          | 665          | 50*          | 52           | 133          | 133          | 0*           | 0*           | 0*           | 0*           |
| orb08            | 2453         | 2513         | 2533         | 2592         | 1023*        | 1023*        | 1075         | 1062         | 672          | 691          | 698          | 657          |
| orb09            | 1316*        | 1483         | 1326         | 1393         | 297*         | 297*         | 297*         | 297*         | 66*          | 66*          | 66*          | 105          |
| orb10            | 1801         | 1753         | 1801         | 1842         | 424          | 519          | 466          | 464          | 78           | 102          | 186          | 171          |
| Total Gap(%)     | 1.30         | 1.93         | 3.66         | 3.93         | 3.03         | 7.55         | 8.05         | 14.63        | 8.18         | 10.04        | 17.43        | 21.36        |
| Avg. Gap(%)      | 1.20         | 1.64         | 3.19         | 4.40         | 2.03         | 10.20        | 32.83        | 31.43        | 3.12         | 7.62         | 13.89        | 19.52        |
| # Opt.           | 12           | 9            | 6            | 5            | 17           | 11           | 7            | 7            | 15           | 13           | 13           | 10           |
| Avg. T.(sec.)    | 356.19       | 354.79       | 229.11       | 253.61       | 260.67       | 409.62       | 204.27       | 268.41       | 223.46       | 203.72       | 252.88       | 190.54       |
| Avg. SubT.(sec.) | 184.10       | 87.42        | 56.95        | 43.04        | 255.70       | 126.74       | 79.91        | 53.94        | 142.79       | 76.14        | 51.83        | 38.98        |

Table 2: Effect of scaling the processing times on the solution quality.

An important issue regarding the transportation problem is the length of the processing times. As discussed in Section 2.2, the length of the planning horizon in TR depends on the sum of the operation

processing times. In other words, for an instance of JS-TWT with long processing times it may be computationally very expensive to solve the subproblems in the SB-TS heuristic. We propose a practical remedy to this problem that retains the solution quality. For a given instance with long processing times, we first create an auxiliary instance by scaling the ready times, processing times, and the due dates as specified below:

$$\begin{aligned}
 r_{j}^{'} &= \lceil r_{j}/\sigma \rceil, \quad \forall j, \\
 p_{ij}^{'} &= \lceil p_{ij}/\sigma \rceil, \quad \forall i, j, \\
 d_{j}^{'} &= \lfloor d_{j}/\sigma \rfloor, \quad \forall j,
 \end{aligned} \tag{10}$$

where  $\sigma$  is the scaling constant and the data in the scaled instance are denoted by a prime in the superscript. Then, we solve the scaled instance by SB-TS, record the operation processing sequences in the final solution, and then compute the longest paths and the corresponding objective value in the original instance based on these sequences. Observe that the scaling in (10) ensures that the objective value obtained for the original instance is no larger than  $\sigma$  times that of the scaled instance. This property is based on the fact that the length of any path in the scaled instance is no smaller than  $1/\sigma$  times that in the original instance, and the scaled due date is no larger than  $1/\sigma$  times the original due date. In Table 2, we report the results obtained by applying SB-TS to the instances of Pinedo and Singer (1999) by setting  $\sigma = 1, 2, 3, 4$ . The tree parameters are selected as (3, 2, 2, 3, 3, 2, 1, 1, 1, 1)-RF, and the combined neighborhood G/MAI is employed. Thus, the results for  $\sigma = 1$  are identical to those in the last column of Table 1. The times expended in solving the transportation problems are listed in the last row of Table 2 labeled as "Avg. Sub $\bar{T}$ .", where the reduction is approximately linear in  $\sigma$ . Of course, this reduction does not necessarily translate into a reduction in the solution times until the best solution is identified as demonstrated by the row "Avg. T." The results in Table 2 generally provide evidence that scaling the processing times should be the first choice for shorter solution times in the SB-TS heuristic without compromising the solution quality significantly. Furthermore, scaling sometimes leads to higher quality solutions. Taking the best objective value over  $\sigma$  for each instance, the average optimality gap for f = 1.3is just 0.27% and the number of optimal solutions increases from 12 to 16. The corresponding numbers for f = 1.5 and 1.6 are 1.26%, 19 optimal solutions and 2.19%, 16 optimal solutions, respectively. In total, 51 out of 66 instances are solved to optimality as compared to 44 instances in the last column of Table 1.

**3.3 Benchmarking Against Existing Algorithms** In this section, we present a comparison of the performance of SB-TS against the current state-of-the-art for JS-TWT. We start by benchmarking our algorithm against those by Pinedo and Singer (1999), Kreipl (2000), De Bontridder (2005), and Essafi et al. (2008) on the standard test suite of Pinedo and Singer (1999). Then, we move on to a new set of benchmark instances for JS-TWT introduced by Essafi et al. (2008). Finally, we demonstrate that SB-TS does also perform well on well-known instances of  $Jm//C_{max}$  although it is not tailored to the makespan criterion.

The results for the instances of Pinedo and Singer (1999) are reported in Table 3. For SB-TS, we pick three versions of the algorithm from Table 1. The third, forth, and fifth columns in Table 3 correspond to the results with the combined neighborhood G/MAI and the tree parameters (3,2,2,2,2,1,1,1,1)-RF, (3,2,2,3,2,2,1,1,1,1)-RF, and (3,2,2,3,3,2,1,1,1,1)-RF in Table 1, respectively. The results of Pinedo and Singer (1999) appear in the column "SB(10,3)" which is the computationally more intensive version of their shifting bottleneck algorithm that yields their best results. In a similar way, the column "LSRW(200)" corresponds to the the large step random walk of Kreipl (2000) with longer run times. The output of the genetic local search algorithm by Essafi et al. (2008) is given in the column "GLS." De Bontridder (2005) only report results for f = 1.5, and this author's results with the criterion "rbf" are listed in the column "BONT." This criterion produces the best average results obtained by the author. As mentioned in Section 1, the algorithms of Kreipl (2000), De Bontridder (2005), and Essafi et al. (2008) incorporate randomness, and these authors report both best and average results over either 5 or 10 independent runs for each instance. Since SB-TS is deterministic, it is only fair to compare it against the average results, and the results under "LSRW(200)," "GLS," and "BONT" are all average results reported in the original papers. Furthermore, recall that the best result over  $\sigma$  for a given instance in Table 2 leads to significant improvements in some cases. That is, it would be possible to improve the "best" performance of SB-TS by adopting such strategies or adding randomness to our neighborhood traversal rule in the tabu search, etc.

One more performance measure is computed in Table 3 in addition to those in Table 1. For each instance, we determine the best objective value over all heuristics in Table 3, and in rows labeled as

"# Best Heur." we report for each category of f the total number of times a given heuristic attains the best solution over 22 instances. It does not make sense to compute the number of times an average objective value is optimal; hence, the entries for LSRW(200), GLS, and BONT are blank in rows "# Opt." For f=1.3, SB-TS dominates both SB(10,3) and LSRW(200) with the computationally less demanding tree parameters (3,2,2,2,2,1,1,1,1)-RF and (3,2,2,3,2,2,1,1,1,1)-RF. GLS has a slightly smaller average gap than (3,2,2,3,2,2,1,1,1,1)-RF and (3,2,2,3,3,2,1,1,1,1)-RF; however, both (3,2,2,3,2,2,1,1,1,1)-RF and (3,2,2,3,3,2,1,1,1,1)-RF and consistency of the performance of SB-TS is clear from the number of optimal solutions achieved and the number of times the best heuristic solution is attained by the SB-TS variants. Analyzing the results for f=1.5, the overall picture is similar. SB-TS with the tree parameters (3,2,2,3,2,2,1,1,1,1)-RF and (3,2,2,3,3,2,1,1,1,1)-RF either performs on a par with or is better than any other existing algorithm for all performance measures. However, note that all algorithms score higher in terms of achieving the best heuristic solution as compared to the results for f=1.3. BONT is clearly inferior to all others, and GLS appears to be better than SB(10,3) and LSRW(200). The best performing algorithm for f=1.6 is LSRW(200) while SB-TS with the tree parameters (3,2,2,3,3,2,1,1,1,1)-RF comes second.

Table 3: Benchmarking against existing approaches on the instances of Pinedo and Singer (1999).

| Instance               | Opt.   | SB-TS <sup>†</sup> | SB-TS <sup>‡</sup> | SB-TS <sup>♦</sup> | SB(10,3) | LSRW(200) | GLS   | BONT   |
|------------------------|--------|--------------------|--------------------|--------------------|----------|-----------|-------|--------|
| abz05_1.3              | 1405   | 1487               | 1462               | 1462               | 1464     | 1451      | 1403* |        |
| abz06_1.3              | 436    | 436*               | 436*               | 436*               | 436*     | 436*      | 436*  |        |
| la16_1.3               | 1170   | 1169*              | 1169*              | 1169*              | 1170*    | 1170*     | 1175  |        |
| la17_1.3               | 900    | 899*               | 899*               | 899*               | 900*     | 900*      | 900*  |        |
| la18_1.3               | 929    | 929*               | 929*               | 929*               | 936      | 929*      | 933   |        |
| la19_1.3               | 948    | 955                | 955                | 955                | 955      | 951       | 949   |        |
| la20_1.3               | 809    | 805*               | 805*               | 805*               | 878      | 809*      | 805*  |        |
| la21_1.3               | 464    | 463*               | 463*               | 463*               | 464*     | 464*      | 464*  |        |
| la22_1.3               | 1068   | 1084               | 1084               | 1084               | 1086     | 1086      | 1087  |        |
| la23_1.3               | 837    | 877                | 877                | 877                | 875      | 875       | 865   |        |
| la24_1.3               | 835    | 835*               | 835*               | 835*               | 835*     | 835*      | 835*  |        |
| mt10_1.3               | 1368   | 1363*              | 1363*              | 1363*              | 1368*    | 1368*     | 1372  |        |
| orb01_1.3              | 2568   | 2630               | 2630               | 2630               | 2890     | 2616      | 2651  |        |
| orb02_1.3              | 1412   | 1408*              | 1408*              | 1408*              | 1412*    | 1434      | 1444  |        |
| orb03_1.3              | 2113   | 2186               | 2115               | 2115               | 2113*    | 2204      | 2170  |        |
| orb04_1.3              | 1623   | 1652               | 1652               | 1652               | 1623*    | 1674      | 1643  |        |
| orb05_1.3              | 1593   | 1667               | 1593*              | 1593*              | 1667     | 1662      | 1659  |        |
| orb06_1.3              | 1792   | 1790*              | 1790*              | 1790*              | 1792*    | 1802      | 1792* |        |
| orb07_1.3              | 590    | 616                | 616                | 616                | 590*     | 618       | 592   |        |
| orb08_1.3              | 2429   | 2503               | 2503               | 2453               | 2617     | 2554      | 2522  |        |
| orb09_1.3              | 1316   | 1316*              | 1316*              | 1316*              | 1483     | 1334      | 1316* |        |
| orb10_1.3              | 1679   | 1801               | 1801               | 1801               | 1827     | 1775      | 1718  |        |
|                        | 1      | I                  |                    |                    |          |           | l     |        |
| Total G                |        | 2.08               | 1.47               | 1.30               | 3.88     | 2.34      | 1.58  |        |
| Avg. G                 |        | 1.74               | 1.29               | 1.20               | 3.04     | 1.93      | 1.17  |        |
|                        | # Opt. | 11                 | 12                 | 12                 | 11       |           |       |        |
| # Best                 | Heur.  | 12                 | 13                 | 14                 | 5        | 4         | 8     |        |
| abz05 <sub>-</sub> 1.5 | 69     | 70                 | 70                 | 69*                | 77       | 70        | 69*   | 78.6   |
| abz06_1.5              | 0      | 0*                 | 0*                 | 0*                 | 0*       | 0*        | 0*    | 0*     |
| la16_1.5               | 166    | 166*               | 166*               | 166*               | 175      | 166*      | 166*  | 181.3  |
| la17₋1.5               | 260    | 260*               | 260*               | 260*               | 260*     | 260*      | 260*  | 260.4  |
| la18_1.5               | 34     | 34*                | 34*                | 34*                | 34*      | 34*       | 34*   | 34.4   |
| la19_1.5               | 21     | 23                 | 23                 | 23                 | 21*      | 21*       | 21*   | 43.8   |
| la20_1.5               | 0      | 1                  | 1                  | 1                  | 0*       | 0*        | 0*    | 0.8    |
| la21_1.5               | 0      | 0*                 | 0*                 | 0*                 | 0*       | 0*        | 0*    | 4.8    |
| la22_1.5               | 196    | 196*               | 196*               | 196*               | 196*     | 196*      | 196*  | 204.1  |
| la23_1.5               | 2      | 2*                 | 2*                 | 2*                 | 2*       | 2*        | 2*    | 2*     |
| la24_1.5               | 82     | 82*                | 82*                | 82*                | 82*      | 90        | 86    | 89.9   |
| mt10_1.5               | 394    | 394*               | 394*               | 394*               | 394*     | 414       | 394*  | 414.7  |
| orb01_1.5              | 1098   | 1326               | 1202               | 1202               | 1196     | 1143      | 1159  | 1308.1 |
| orb02_1.5              | 292    | 322                | 322                | 292*               | 292*     | 292*      | 292*  | 302.8  |
| orb03_1.5              | 918    | 968                | 952                | 928                | 967      | 965       | 943   | 1027.9 |
| orb04_1.5              | 358    | 358*               | 358*               | 358*               | 358*     | 358*      | 394   | 446.6  |
| orb05_1.5              | 405    | 405*               | 405*               | 405*               | 517      | 455       | 405*  | 491.5  |
| orb06_1.5              | 426    | 426*               | 426*               | 426*               | 426*     | 426*      | 440   | 528.7  |
| orb07_1.5              | 50     | 50*                | 50*                | 50*                | 50*      | 119       | 55    | 63     |

| Instance               | Opt.   | SB-TS <sup>†</sup> | SB-TS <sup>‡</sup> | SB-TS <sup>♦</sup> | SB(10,3) | LSRW(200) | GLS   | BONT   |
|------------------------|--------|--------------------|--------------------|--------------------|----------|-----------|-------|--|
| orb08_1.5              | 1023   | 1023*              | 1023*              | 1023*              | 1023*    | 1138      | 1059  | 1158.1                                       |
| orb09_1.5              | 297    | 297*               | 297*               | 297*               | 331      | 297*      | 311   | 344.5  |
| orb10_1.5              | 346    | 424                | 424                | 424                | 458      | 408       | 400   | 533.1  |
| Total G                | ap(%)  | 6.06               | 3.88               | 3.03               | 6.56     | 6.48      | 3.87  | 16.81  |
| Avg. G                 | ap(%)  | 3.33               | 2.71               | 2.03               | 4.67     | 9.32      | 2.74  | 18.32  |
| -                      | # Opt. | 15                 | 15                 | 17                 | 15       |           |       |  |
| # Best                 | Heur.  | 15                 | 15                 | 18                 | 15       | 14        | 14    | 2  |
| abz05_1.6              | 0      | 0*                 | 0*                 | 0*                 | 0*       | 0*        | 0*    |  |
| abz06_1.6              | 0      | 0*                 | 0*                 | 0*                 | 0*       | 0*        | 0*    |  |
| la16_1.6               | 0      | 0*                 | 0*                 | 0*                 | 0*       | 0*        | 0*    |  |
| la17_1.6               | 65     | 65*                | 65*                | 65*                | 65*      | 65*       | 65*   |  |
| la18_1.6               | 0      | 0*                 | 0*                 | 0*                 | 0*       | 0*        | 0*    |  |
| la19_1.6               | 0      | 0*                 | 0*                 | 0*                 | 0*       | 0*        | 0*    |  |
| la20_1.6               | 0      | 0*                 | 0*                 | 0*                 | 0*       | 0*        | 0*    |  |
| la21_1.6               | 0      | 0*                 | 0*                 | 0*                 | 0*       | 0*        | 0*    |  |
| la22_1.6               | 0      | 0*                 | 0*                 | 0*                 | 0*       | 0*        | 0*    |  |
| la23_1.6               | 0      | 0*                 | 0*                 | 0*                 | 0*       | 0*        | 0*    |  |
| la24_1.6               | 0      | 0*                 | 0*                 | 0*                 | 0*       | 0*        | 0*    |  |
| mt10_1.6               | 141    | 155                | 155                | 155                | 184      | 144       | 162   |  |
| orb01_1.6              | 566    | 776                | 776                | 619                | 619      | 624       | 688   |  |
| orb02_1.6              | 44     | 52                 | 52                 | 52                 | 64       | 44*       | 44*   |  |
| orb03_1.6              | 422    | 461                | 461                | 461                | 461      | 441       | 514   |  |
| orb04_1.6              | 66     | 66*                | 66*                | 66*                | 66*      | 66*       | 78    |  |
| orb05_1.6              | 163    | 181                | 181                | 181                | 193      | 174       | 181   |  |
| orb06_1.6              | 31     | 31*                | 31*                | 31*                | 31*      | 31*       | 28*   |  |
| orb07_1.6              | 0      | 0*                 | 0*                 | 0*                 | 0*       | 0*        | 0*    |  |
| orb08_1.6              | 621    | 701                | 672                | 672                | 646      | 658       | 669   |  |
| orb09_1.6              | 66     | 66*                | 66*                | 66*                | 95       | 66*       | 83    |  |
| orb10 <sub>-</sub> 1.6 | 76     | 84                 | 84                 | 78                 | 105      | 97        | 142   | <u>                                     </u> |
| Total G                |        | 16.67              | 15.39              | 8.18               | 11.85    | 6.59      | 17.38 |  |
| Avg. G                 | ap(%)  | 4.95               | 4.74               | 3.12               | 9.05     | 2.60      | 9.01  |  |
|                        | # Opt. | 15                 | 15                 | 15                 | 14       |           |       |  |
| # Best                 | Heur.  | 14                 | 14                 | 16                 | 15       | 18        | 14    |  |

<sup>&</sup>lt;sup>†</sup> (3,2,2,2,2,1,1,1,1)-RF with G/MAI.

Next, we discuss our results on a new set of benchmark instances created by Essafi et al. (2008) as explained at the beginning of Section 3. Table 4 summarizes the results. The instances la16-la20 are identical to those in previous tables. Except for these 5 instances, the optimal solutions of the instances in Table 4 are unknown, and all performance measures are calculated with respect to the best heuristic solution. Essafi et al. (2008) state that they increase their computational effort significantly for solving this new set of instances; however, it is not possible to deduce the magnitude of the increase from their paper. For SB-TS, the tree parameters are set to (5,4,3,2,1)-RF and all other parameters are left intact at their initial values for instances with m = 5 machines. However, for instances with m = 10 machines we decrease the maximum number of solutions traversed in the neighborhood of the current solution in the tabu search by 25% and fix the tree parameters to (3,2,2,3,2,2,1,1,1,1)-RF in order to avoid long run times. We had to omit the runs with the computationally more intensive tree parameters (3,2,2,3,3,2,1,1,1,1)-RF for instances with more than 100 operations. It appears that this is the limit of the Excel/VB environment. The results in Table 4 reveal that GLS is clearly better than SB-TS for instances with m = 5. We reckon that SB-TS cannot realize its full potential for these instances as with a small number of machines selecting a good sequence of scheduling the machines becomes less critical. On the other hand, the performance of SB-TS is enhanced to a significant extent relative to that of GLS for instances with m = 10 machines. GLS is superior to SB-TS for m = 10 and f = 1.3 while SB-TS dominates GLS for m = 10 and f = 1.6. That is, looser due dates seem to favor SB-TS over GLS.

Finally, we employ SB-TS to solve 13 instances of  $Jm//C_{max}$  that are classified as "hard" in the literature. See Balas and Vazacopoulos (1998) for a discussion on these instances. Our objective is to demonstrate that SB-TS yields high-quality solutions for the makespan criterion although it is not tailored to this objective and is competitive with an approach specifically developed for  $Jm//C_{max}$ . The results are given

<sup>&</sup>lt;sup>‡</sup> (3,2,2,3,2,2,1,1,1,1)-RF with G/MAI.

<sup>♦ (3,2,2,3,3,2,1,1,1,1)-</sup>RF with G/MAI.

in Table 5, where the last two columns "GLS" and "HGA" are taken from Essafi et al. (2008), and the column "HGA" lists the best objective value of the three hybrid genetic algorithms for solving  $Jm//C_{max}$  developed by Goncalves et al. (2005). The tree parameters in SB-TS are specified in the footnotes of Table 5 for each value of m. Taking into account that the results in column "HGA" are the best over three algorithms, we observe that both GLS and SB-TS outperform HGA although they are not catered toward solving makespan problems.

Table 4: Benchmarking against existing approaches on the instances of Essafi et al. (2008).

|          |       |      | f = 1              | 1.3   | f = 1              | 1.5   | f = 1              | 1.6   |
|----------|-------|------|--------------------|-------|--------------------|-------|--------------------|-------|
| Instance | m     | n    | SB-TS <sup>†</sup> | GLS   | SB-TS <sup>†</sup> | GLS   | SB-TS <sup>†</sup> | GLS   |
| la01     | 5     | 10   | 2299               | 2299  | 1616               | 1610  | 1230               | 1230  |
| la02     | 5     | 10   | 1762               | 1762  | 1028               | 1028  | 695                | 695   |
| la03     | 5     | 10   | 1951               | 1951  | 1280               | 1280  | 1024               | 1024  |
| la04     | 5     | 10   | 1917               | 1917  | 1277               | 1277  | 1068               | 1029  |
| la05     | 5     | 10   | 1878               | 1878  | 1205               | 1205  | 877                | 877   |
| la06     | 5     | 15   | 6008               | 5827  | 4821               | 4658  | 4180               | 4130  |
| la07     | 5     | 15   | 5961               | 5801  | 4624               | 4548  | 3843               | 3988  |
| la08     | 5     | 15   | 5560               | 5482  | 4423               | 4094  | 3584               | 3400  |
| la09     | 5     | 15   | 6116               | 5648  | 4618               | 4421  | 4040               | 3835  |
| la10     | 5     | 15   | 6734               | 6621  | 5304               | 5148  | 4728               | 4533  |
| la11     | 5     | 20   | 12792              | 12341 | 10682              | 10332 | 9679               | 9399  |
| la12     | 5     | 20   | 11238              | 10683 | 9494               | 9084  | 8663               | 8302  |
| la13     | 5     | 20   | 12533              | 11889 | 10158              | 9846  | 9244               | 8916  |
| la14     | 5     | 20   | 13681              | 13225 | 12024              | 11382 | 11292              | 10594 |
| la15     | 5     | 20   | 12964              | 12428 | 10464              | 10455 | 9675               | 9392  |
| Tota     | l Gap | (%)  | 3.65               | 0.00  | 3.30               | 0.00  | 3.68               | 0.20  |
| Avg      | . Gap | (%)  | 2.62               | 0.00  | 2.52               | 0.00  | 2.71               | 0.25  |
| # B      | est H | eur. | 5                  | 15    | 4                  | 15    | 5                  | 14    |
| la16     | 10    | 10   | 1169               | 1169  | 166                | 166   | 0                  | 0     |
| la17     | 10    | 10   | 899                | 899   | 260                | 260   | 65                 | 65    |
| la18     | 10    | 10   | 929                | 929   | 34                 | 34    | 0                  | 0     |
| la19     | 10    | 10   | 955                | 948   | 23                 | 21    | 0                  | 0     |
| la20     | 10    | 10   | 805                | 805   | 0                  | 0     | 0                  | 0     |
| la21     | 10    | 15   | 3841               | 3771  | 1740               | 1692  | 890                | 949   |
| la22     | 10    | 15   | 4453               | 4471  | 2099               | 2273  | 1364               | 1450  |
| la23     | 10    | 15   | 4103               | 3955  | 1731               | 1683  | 1010               | 977   |
| la24     | 10    | 15   | 3770               | 3831  | 1849               | 1618  | 693                | 773   |
| la25     | 10    | 15   | 3724               | 3569  | 1499               | 1497  | 929                | 922   |
| la26     | 10    | 20   | 10562              | 9748  | 6328               | 6106  | 5236               | 5125  |
| la27     | 10    | 20   | 9827               | 9860  | 6252               | 6142  | 4441               | 4590  |
| la28     | 10    | 20   | 10198              | 9757  | 6096               | 6254  | 4403               | 4594  |
| la29     | 10    | 20   | 9792               | 9397  | 6265               | 6392  | 5049               | 4706  |
| la30     | 10    | 20   | 9297               | 8968  | 5273               | 5496  | 3821               | 4131  |
|          | l Gap |      | 3.28               | 0.16  | 1.70               | 1.75  | 1.80               | 3.19  |
|          | . Gap |      | 2.09               | 0.16  | 2.34               | 1.14  | 0.91               | 2.69  |
| # B      | est H | eur. | 7                  | 12    | 8                  | 11    | 11                 | 9     |

If m = 5, (5,4,3,2,1)-RF with G/MAI. If m = 10, (3,2,2,3,2,2,1,1,1,1)-RF with G/MAI.

**4. Conclusions and Future Research** We embedded a tabu search algorithm into the shifting bottleneck algorithm and demonstrated that it results in a state-of-the-art approach for solving JS-TWT. A general insight that may be exploited in order to solve other problems in a job shop setting is that the tree search component of the SB algorithm is a powerful means to diversify the embedded local search. Moreover, by controlling the size of the search tree we can easily trade-off solution quality and time. The tabu search component of our solution algorithm relies on two distinct neighborhood definitions with complementary properties and the demonstrated synergy merits further research in this area. Moreover, leveraging on previous research by Balas and Vazacopoulos (1998) and Kreipl (2000) we focus on neighborhoods that generalize adjacent pairwise interchanges on a critical path and conclude that more work in this area may be fruitful for job shop scheduling problems with regular objectives.

Bulbul: A Hybrid Shifting Bottleneck-Tabu Search Heuristic for the Job Shop Total Weighted Tardiness Problem

| Instance | m  | n      | Opt.              | SB-TS <sup>†</sup> | GLS   | HGA   |
|----------|----|--------|-------------------|--------------------|-------|-------|
| la02     | 5  | 10     | 655               | 655*               | 655*  | 655*  |
| la19     | 10 | 10     | 842               | 842*               | 842*  | 842*  |
| la21     | 10 | 15     | 1046              | 1062               | 1051  | 1046* |
| la24     | 10 | 15     | 935               | 941                | 940   | 953   |
| la25     | 10 | 15     | 977               | 984                | 978   | 986   |
| la27     | 10 | 20     | 1235              | 1260               | 1247  | 1256  |
| la29     | 10 | 20     | 1153 <sup>‡</sup> | 1190               | 1174  | 1196  |
| la36     | 15 | 15     | 1268              | 1269               | 1282  | 1279  |
| la37     | 15 | 15     | 1397              | 1408               | 1409  | 1408  |
| la38     | 15 | 15     | 1196              | 1202               | 1196* | 1219  |
| la39     | 15 | 15     | 1233              | 1241               | 1238  | 1246  |
| la40     | 15 | 15     | 1222              | 1234               | 1230  | 1241  |
| mt10     | 10 | 10     | 930               | 936                | 934   | 930*  |
|          | Т  | otal ( | Gap(%)            | 0.96               | 0.62  | 1.19  |
|          | A  | lvg. ( | Gap(%)            | 0.91               | 0.57  | 1.11  |
|          |    | -      | # Opt.            | 2                  | 3     | 4     |
|          |    | # Bes  | t Heur.           | 4                  | 9     | 5     |

Table 5: Benchmarking against existing approaches on hard instances of  $Im/IC_{max}$ .

If m = 10, (3,2,2,3,2,2,1,1,1,1)-RF with G/MAI.

Another significant contribution of our work is a novel approach for solving a generalized single-machine weighted tardiness problem that arises as a subproblem in the SB heuristic. Our approach is based on a preemptive lower bound that provides information for constructing non-preemptive feasible solutions. Although the results are satisfactory there is room for improvement as we argued in Section 2.2. We leave this issue as a future research direction.

One hurdle that we would need to overcome in order to be able to solve larger instances of JS-TWT by SB-TS is reducing the solution times as discussed in Section 3.1. An obvious direction here is to replace the exact longest path calculations from scratch for each move in the neighborhood of the current solution in the tabu search by approximate move evaluations. More work is needed on approximate move evaluations in the MAI and G/MAI neighborhoods in the context of JS-TWT. Other options for shorter solution times involve parallelizing SB-TS as different branches of the search tree may be pursued independently and applying warm starts to similar transportation problems solved during the course of the algorithm. In addition, replacing the heuristic solution approach for the subproblems by the efficient exact algorithm of Tanaka and Fujikuma (2008) may contribute to both the solution quality and solution times. This option needs to be further investigated in the future.

Finally, we emphasize the need for new optimal algorithms capable of solving large instances of JS-TWT. To date, there is a single paper available in this domain and new research in this area would be most welcome.

\*Bibliography

Adams, J., Balas, E., and Zawack, D. (1988). The shifting bottleneck procedure for job shop scheduling. *Management Science*, 34(3):391–401.

Aytug, H., Kempf, K., and Uzsoy, R. (2002). Measures of subproblem criticality in decomposition algorithms for shop scheduling. *International Journal of Production Research*, 41(5):865–882.

Balas, E. and Vazacopoulos, A. (1998). Guided local search with shifting bottleneck for job shop scheduling. *Management Science*, 44(2):262–275.

Bellman, R. (1958). On a routing problem. Quarterly of Applied Mathematics, 16:87–90.

Bulbul, K. (2010). A hybrid shifting bottleneck-tabu search heuristic for the job shop total weighted tardiness problem. Technical Report SU\_FENS\_2009/0013, Sabancı University, Istanbul, Turkey. http://research.sabanciuniv.edu/13951/.

<sup>&</sup>lt;sup>†</sup> If m = 5, (4,4,3,2,1)-RF with G/MAI.

If m = 15, (3,2,2,3,2,2,2,1,1,1,1,1,1,1,1)-RF with G/MAI.

<sup>&</sup>lt;sup>‡</sup> Best known upper bound.

- Bulbul, K., Kaminsky, P., and Yano, C. (2007). Preemption in single machine earliness/tardiness scheduling. *Journal of Scheduling*, 10(4-5):271–292.
- Dauzere-Peres, S. and Lasserre, J. (1993). A modified shifting bottleneck procedure for job shop scheduling. *International Journal of Production Research*, 31(4):923–932.
- De Bontridder, K. (2005). Minimizing total weighted tardiness in a generalized job shop. *Journal of Scheduling*, 8(6):479–496.
- Demirkol, E., Mehta, S., and Uzsoy, R. (1997). A computational study of shifting bottleneck procedures for shop scheduling problems. *Journal of Heuristics*, 3(2):111–137.
- Dyer, M. and Wolsey, L. (1990). Formulating the single machine sequencing problem with release dates as a mixed integer program. *Discrete Applied Mathematics*, 26(2–3):255–270.
- Essafi, I., Mati, Y., and Dauzere-Peres, S. (2008). A genetic local search algorithm for minimizing total weighted tardiness in the job-shop scheduling problem. *Computers & Operations Research*, 35(8):2599–2616.
- Goncalves, J. F., de Magalhaes Mendes, J. J., and Resende, M. G. (2005). A hybrid genetic algorithm for the job shop scheduling problem. *European Journal of Operations Research*, 167(1):77–95.
- Graham, R., Lawler, E., Lenstra, J., and Rinnooy Kan, A. (1979). Optimization and approximation in deterministic sequencing and scheduling: a survey. *Annals of Discrete Mathematics*, 5:287–326.
- Jain, A. and Meeran, S. (1999). Deterministic job-shop scheduling: Past, present and future. *European Journal of Operations Research*, 113(2):390–434.
- Kreipl, S. (2000). A large step random walk for minimizing total weighted tardiness in a job shop. *Journal of Scheduling*, 3(3):125–138.
- Lawrence, S. (1984). Supplement to "Resource Constrained Project Scheduling: An Experimental Investigation of Heuristic Scheduling Techniques". GSIA, Carnegie Mellon University, Pittsburgh, PA.
- Lenstra, J., Rinnooy Kan, A., and Brucker, P. (1977). Complexity of machine scheduling problems. *Annals of Discrete Mathematics*, 1:343–362.
- Pinedo, M. (2008). Scheduling: Theory, Algorithms, and Systems. Springer, 3rd edition.
- Pinedo, M. and Singer, M. (1999). A shifting bottleneck heuristic for minimizing the total weighted tardiness in a job shop. *Naval Research Logistics*, 46(1):1–17.
- Roy, B. and Sussman, B. (1964). Les problemes d'ordonnancement avec contraintes disjonctives. Paris: Note DS No.9 bis. SEMA.
- Runge, N. and Sourd, F. (2009). A new model for the preemptive earliness-tardiness scheduling problem. *Computers & Operations Research*, 36(7):2242–2249.
- Singer, M. (2001). Decomposition methods for large job shops. *Computers & Operations Research*, 28(3):193–207.
- Singer, M. and Pinedo, M. (1998). A computational study of branch and bound techniques for minimizing the total weighted tardiness in job shops. *IIE Transactions*, 30(2):109–118.
- Suh, C. (1988). *Controlled search simulated annealing for job shop scheduling*. PhD thesis, University of Texas, Austin.
- Tanaka, S. and Fujikuma, S. (2008). An efficient exact algorithm for general single-machine scheduling with machine idle time. In *Automation Science and Engineering*, 2008. CASE 2008. IEEE International Conference on, pages 371 –376.
- Vepsalainen, A. P. J. (1987). Priority rules for job shops with weighted tardiness costs. *Management Science*, 33(8):1035–1047.